

FIDO UAF Protocol Specification v1.0

FIDO Alliance Proposed Standard 08 December 2014

This version:

https://fidoalliance.org/specs/fido-uaf-v1.0-ps-20141208/fido-uaf-protocol-v1.0-ps-20141208.html
Previous version:

https://fidoalliance.org/specs/fido-uaf-protocol-v1.0-rd-20141008.pdf
Editors:
Dr. Rolf Lindemann, <u>Nok Nok Labs, Inc.</u>
Davit Bachdoognam, <u>Nok Nok Labs, Inc.</u>

Davit Baghdasaryan, <u>Nok Nok Labs, Inc.</u> Eric Tiffany, <u>FIDO Alliance</u> Contributors:

Dirk Balfanz, <u>Google, Inc.</u> Brad Hill, PayPal, Inc.

Jeff Hodges, PayPal, Inc.

The English version of this specification is the only normative version. Non-normative **<u>Danslations</u>** may also be available.

Copyright © 2013-2014 FIDO Alliance All Rights Reserved.

Abstract

The goal of the Universal Authentication Framework is to provide a unified and extensible authentication mechanism that supplants passwords while avoiding the shortcomings of current alternative authentication approaches.

This approach is designed to allow the relying party to choose the best available authentication mechanism for a particular end user or interaction, while preserving the option to leverage emerging device security capabilities in the future without requiring additional integration effort.

This document describes the FIDO architecture in detail, it defines the flow and content of all UAF protocol messages and presents the rationale behind the design choices.

Status of This Document

This section describes the status of this document at the time of its publication. Other documents may supersede this document. A list of current FIDO Alliance publications and the latest revision of this technical report can be found in the <u>FIDO Alliance specifications index</u> the https://www.fidoalliance.org/specifications/.

This document was published by the FIDO Alliance as a Proposed Standard. If you wish to make comments regarding this document, please Contact Us. All comments are welcome.

Implementation of certain elements of this Specification may require licenses under third party intellectual property rights, including without limitation, patent rights. The FIDO Alliance, Inc. and its Members and any other contributors to the Specification are not, and shall not be held, responsible in any manner for identifying or failing to identify any or all such third party intellectual property rights.

THIS FIDO ALLIANCE SPECIFICATION IS PROVIDED "AS IS" AND WITHOUT ANY WARRANTY OF ANY KIND, INCLUDING, WITHOUT LIMITATION, ANY EXPRESS OR IMPLIED WARRANTY OF NON-INFRINGEMENT, MERCHANTABILITY OR FITNESS FOR A PARTICULAR PURPOSE.

This document has been reviewed by FIDO Aliance Members and is endorsed as a Proposed Standard. It is a stable document and may be used as reference material or cited from another document. FIDO Alliance's role in making the Recommendation is to draw attention to the specification and to promote its widespread deployment.

Table of Contents

3.1 Shared Structures and Types

- 3.1.1 Version Interface 3.1.1.1 Attributes 3.1.2 Operation enumeration 3.1.3 OperationHeader dictionary 3.1.3.1 Dictionary OperationHeader Members 3.1.4 Authenticator Attestation ID (AAID) typedef 3.1.5 KeyID typedef 3.1.6 ServerChallenge typedef 3.1.7 FinalChallengeParams dictionary 3.1.7.1 Dictionary FinalChallengeParams Members 3.1.8 TLS ChannelBinding dictionary 3.1.8.1 Dictionary ChannelBinding Members 3.1.9 JwkKey dictionary 3.1.9.1 Dictionary JwkKey Members 3.1.10 Extension dictionary 3.1.10.1 Dictionary Extension Members 3.1.11 MatchCriteria dictionary 3.1.11.1 Dictionary MatchCriteria Members 3.1.12 Policy dictionary 3.1.12.1 Dictionary Policy Members 3.2 Processing Rules for the Server Policy 3.2.1 Examples 3.3 Version Negotiation 3.4 Registration Operation 3.4.1 Registration Request Message 3.4.2 RegistrationRequest dictionary 3.4.2.1 Dictionary RegistrationRequest Members 3.4.3 AuthenticatorRegistrationAssertion dictionary $3.4.3.1 \ Dictionary \ {\tt AuthenticatorRegistrationAssertion} \ Members$ 3.4.4 Registration Response Message 3.4.5 RegistrationResponse dictionary 3.4.5.1 Dictionary RegistrationResponse Members 3.4.6 Registration Processing Rules 3.4.6.1 Registration Request Generation Rules for FIDO Server 3.4.6.2 Registration Request Processing Rules for FIDO UAF Clients 3.4.6.3 Registration Request Processing Rules for FIDO Authenticator 3.4.6.4 Registration Response Generation Rules for FIDO UAF Client 3.4.6.5 Registration Response Processing Rules for FIDO Server 3.5 Authentication Operation 3.5.1 Transaction dictionary 3.5.1.1 Dictionary Transaction Members 3.5.2 Authentication Request Message 3.5.3 AuthenticationRequest dictionary 3.5.3.1 Dictionary AuthenticationRequest Members 3.5.4 AuthenticatorSignAssertion dictionary 3.5.4.1 Dictionary AuthenticatorSignAssertion Members 3.5.5 AuthenticationResponse dictionary 3.5.5.1 Dictionary AuthenticationResponse Members 3.5.6 Authentication Response Message 3.5.7 Authentication Processing Rules 3.5.7.1 Authentication Request Generation Rules for FIDO Server
 - 3.5.7.2 Authentication Request Processing Rules for FIDO UAF Client
 - 3.5.7.2 Authentication Request Processing Rules for FIDO OAP Client
 - 3.5.7.3 Authentication Request Processing Rules for FIDO Authenticator
 - 3.5.7.4 Authentication Response Generation Rules for FIDO UAF Client 3.5.7.5 Authentication Response Processing Rules for FIDO Server
- 3.6 Deregistration Operation
 - 3.6.1 Deregistration Request Message
 - 3.6.2 DeregisterAuthenticator dictionary
 - 3.6.2.1 Dictionary DeregisterAuthenticator Members
 - 3.6.3 DeregistrationRequest dictionary
 - 3.6.3.1 Dictionary DeregistrationRequest Members
 - 3.6.4 Deregistration Processing Rules
 - 3.6.4.1 Deregistration Request Generation Rules for FIDO Server
 - 3.6.4.2 Deregistration Request Processing Rules for FIDO UAF Client
 - 3.6.4.3 Deregistration Request Processing Rules for FIDO Authenticator

4. Considerations

- 4.1 Protocol Core Design Considerations
 - 4.1.1 Authenticator Metadata
 - 4.1.2 Authenticator Attestation
 - 4.1.2.1 Basic Attestation
 - 4.1.2.1.1 Full Basic Attestation

```
4.1.2.1.2 Surrogate Basic Attestation
```

- 4.1.3 Error Handling
- 4.1.4 Assertion Schemes
- 4.1.5 Username in Authenticator
- 4.1.6 TLS Protected Communication
- 4.2 Implementation Considerations

4.2.1 Server Challenge and Random Numbers

- 4.3 Security Considerations
 - 4.3.1 FIDO Authenticator Security
 - 4.3.2 Cryptographic Algorithms
 - 4.3.3 Application Isolation
 - 4.3.3.1 Isolation using KHAccessToken
 - 4.3.4 TLS Binding
 - 4.3.5 Session Management
 - 4.3.6 Personas
 - 4.3.7 ServerData and KeyHandle
 - 4.3.8 Authenticator Information retrieved through UAF Application API vs. Metadata
 - 4.3.9 Policy Verification□
 - 4.3.10 Replay Attack Protection
 - 4.3.11 Protection against Cloned Authenticators
 - 4.3.12 Anti-Fraud Signals
- 4.4 Interoperability Considerations
- 5. UAF Supported Assertion Schemes
 - 5.1 Assertion Scheme "UAFV1TLV"
 - 5.1.1 KeyRegistrationData
 - 5.1.2 SignedData
- 6. Definitions
- 7. Table of Figures
- A. References
 - A.1 Normative references
 - A.2 Informative references

1. Notation

Type names, attribute names and element names are written ascode.

String literals are enclosed in "", e.g. "UAF-TLV".

In formulas we use "I" to denote byte wise concatenation operations.

The notation base64url refers to "Base 64 Encoding with URL and Filename Safe Alphabet" [RFC4648] without padding.

Following [WebIDL-ED], dictionary members are optional unless they are explicitly marked as required.

WebIDL dictionary members must not have a value of null.

Unless otherwise specified, if a WebIDL dictionary member B DOMString, it must not be empty.

Unless otherwise specified, if a WebIDL dictionary member is a List, Imust not be an empty list.

UAF specific terminology used in this document is defined in **[FIDOGlossary**].

All diagrams, examples, notes in this specification are non-normative.

NOTE

Note: Certain dictionary members need to be present in order to comply with FIDO requirements. Such members are marked in the WebIDL definitions found in this document, as Esquired. The keyword required has been introduced by [WebIDL-ED], which is a work-inprogress. If you are using a WebIDL parser which implements [WebIDL], then you may remove the keyword required from your WebIDL and use other means to ensure those fields are present.

1.1 Key Words

The key words "must", "must not", "required", "shall", "shall not", "should", "should not", "recommended", "may", and "optional" in this document are to be interpreted as described in [RFC2119].

2. Overview

This section is non-normative.

The goal of this Universal Authentication Framework is to provide a unified and extensible authentication mechanism that Supplants passwords while avoiding the shortcomings of current alternative authentication approaches.

The design goal of the protocol is to enable Relying Parties to leverage the diverse and heterogeneous set of security capabilities available on end users' devices via a single, unified protocol.

This approach is designed to allow the FIDO Relying Parties to choose the best available authentication mechanism for a particular end user or interaction, while preserving the option for a relying party to leverage emerging device security capabilities in the future, without requiring additional integration effort.

This document describes FIDO architecture in detail and defines the UAF protocol as a network protocol. It defines the flow and Ebntent of all UAF messages and presents the rationale behind the design choices.

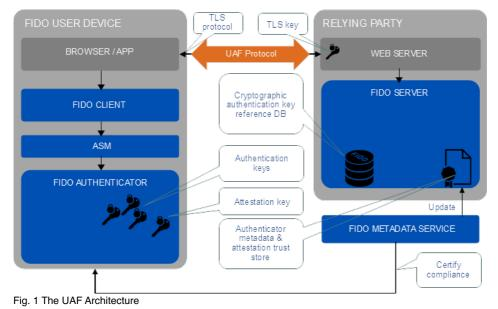
Particular application-level bindings are outside the scope of this document. This document is not intended to answer questions such as:

- What does an HTTP binding look like for UAF?
- How can a web application communicate to FIDO UAF Client?
- · How can FIDO UAF Client communicate to FIDO enabled Authenticators?

The answers to these questions can be found in other UAF specifications, e.g. [DAFAppAPIAndTransport] [UAFASM] [UAFAuthnrCommands].

2.2 Architecture

The following diagram depicts the entities involved in UAF protocol.



Of these entities, only these three directly create and/or process UAF protocol messages:

- FIDO Server, running on the relying party's infrastructure
- · FIDO UAF Client, part of the user agent and running on the FIDO user device
- · FIDO Authenticator, integrated into the FIDO user device

It is assumed in this document that a FIDO Server has access to the UAF Authenticator Metadata [UAFAuthnrMetadata] describing all the authenticators it will interact with.

2.3 Protocol Conversation

The core UAF protocol consists of four conceptual conversations between a FIDO UAF Client and FIDO Server.

- Registration: UAF allows the relying party to register a FIDO Authenticator with the user's account at the relying party. The relying party can specify a policy for supporting various FIDO Authenticator types. A FIDO UAF Client will only register existing authenticators in accordance with that policy.
- Authentication: UAF allows the relying party to prompt the end user to authenticate using a previously registered FIDO Authenticator. This authentication can be invoked any time, at the relying party's discretion.
- Transaction Confirmation: In addition to providing a general authentication prompt, UAF offers support for prompting the user to confirm a specific transaction.

This prompt includes the ability to communicate additional information to the client for display to the end user, using the client's transaction confirmation display. The goal of this additional authentication operation is to enable relying parties to ensure that the user is confirming a specified set of the transaction Details (instead of authenticating a session to the user agent).

• Deregistration: The relying party can trigger the deletion of the account-related authentication key material.

Although this document defines the FIDO Server as the initiator of requests, in a real world deployment the first UAF operation will always follow a user agent's (e.g. HTTP) request to a relying party.

The following sections give a brief overview of the protocol conversation for individual operations. More detailed descriptions can be found in the sections Registration Operation, Authentication Operation, and Deregistration Operation.

2.3.1 Registration

The following diagram shows the message flows for Degistration.

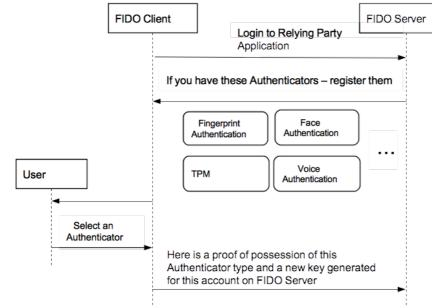


Fig. 2 UAF Registration Message Flow

NOTE

The client application should use the appropriate API to inform the FIDO UAF Client of the results of the operation (see section 2.3.1 in [UAFAppAPIAndTransport]) in order to allow the FIDO UAF Client to do some "housekeeping" tasks.

2.3.2 Authentication

The following diagram depicts the message flows for the Buthentication operation.

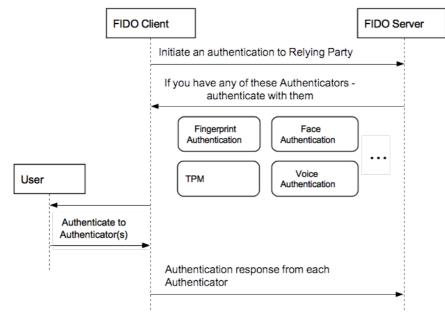


Fig. 3 Authentication Message Flow

NOTE

The client application should use the appropriate API to inform the FIDO UAF Client of the results of the operation (see section 2.3.1 in [UAFAppAPIAndTransport]) in order to allow FIDO UAF Client to do some "housekeeping" tasks.

2.3.3 Transaction Confirmation

The following figure depicts the transaction confirmation hessage flow.

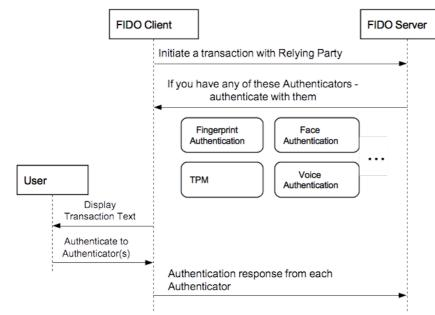


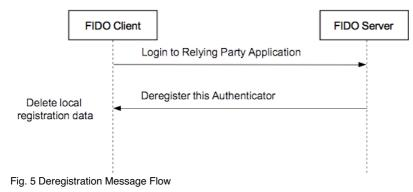
Fig. 4 Transaction Confirmation Message FlowD

NOTE

The client application should use the appropriate API to inform the FIDO UAF Client of the results of the operation (see section 2.3.1 in [UAFAppAPIAndTransport]) in order to allow the FIDO UAF Client to do some "housekeeping" tasks.

2.3.4 Deregistration

The following diagram depicts the deregistration message flow.□



NOTE

The client application should use the appropriate API to inform the FIDO UAF Client of the results of the operation (see section 2.3.1 in [UAFAppAPIAndTransport]) in order to allow the FIDO UAF Client to do some "housekeeping" tasks.

3. Protocol Details

This section is normative.

This section provides a detailed description of operations supported by the UAF Protocol.

Support of all protocol elements is mandatory for conforming software, unless stated otherwise.

All string literals in this specification are constructed from Unicode codepoints within the set U+0000..U+007F.

Unless otherwise specified, protocol messages are transferred Dith a UTF-8 content encoding.

NOTE

All data used in this protocol must be exchanged using a secure transport protocol (such as TLS/HTTPS) established between the FIDO UAF Client and the relying party in order to follow the assumptions made in [FIDOSecRef]; details are specified in section **<u>1.1.6 TLS</u>** <u>Protected Communication</u>.

The notation base64url(byte[8..64]) reads as 8-64 bytes of data encoded in base64url, "Base 64 Encoding with URL and Filename Safe Alphabet" [RFC4648] without padding.

The notation string[5] reads as five unicode characters, represented as a DTF-8 [RFC3629] encoded string of the type indicated in the declaration, typically a WebIDL [WebIDL-ED] DOMString.

As the UTF-8 representation has variable length, the maximum byte length of string[5] is string[4*5].

All strings are case-sensitive unless stated otherwise.

This document uses WebIDL [WebIDL-ED]to define UAF protocol messages.

Implementations must serialize the UAF protocol messages for transmission using UTF-8 encoded JSON [RFC4627].

3.1 Shared Structures and Types

This section defines types and structures shared by various Diperations.

3.1.1 Version Interface

Represents a generic version with major and minor fields.

```
interface Version {
    readonly attribute unsigned short major;
    readonly attribute unsigned short minor;
};
```

3.1.1.1 Attributes

WebIDL

```
major of type unsigned short, readonly
Major version, 1 for this specification.□
```

minor of type unsigned short, readonly Minor version, 0 for this specification.□

3.1.2 Operation enumeration

Describes the operation type of a UAF message or request for a message.

WebIDL	
enum Operation {	
"Reg",	
"Auth",	
"Dereg"	
};	
Enumeration description	
Enumeration description	nc

Reg	Registration			
Auth	Authentication or Transaction Confirmation			
Dereg	Deregistration			

3.1.3 OperationHeader dictionary

Represents a UAF message Request and Response header

```
WebIDL

dictionary OperationHeader {
    required Version upv;
    required Operation Op;
    DOMString appID;
    DOMString serverData;
    Extension[] exts;
};
```

3.1.3.1 Dictionary operationHeader Members

```
upv of type required Version
UAF protocol version. Major version must be 1 and minor version must be 0.
```

```
op of type required Operation
Name of FIDO operation this message relates to.
```

NOTE

"Auth" is used for both authentication and transaction confirmation.

```
appID of type DOMString
```

string[0..512].

The application identifier that the relying party would like to assert.

There are three ways to set the AppID [FIDOAppIDAndFacets]:

- 1. If the element is missing or empty in the request, the FIDO UAF Client must set it to the caller.
- 2. If the appID present in the message is identical to the FacetID of the caller, the FIDO UAF Client must accept it.
- 3. If it is an URI with HTTPS protocol scheme, the FIDO UAF Client must use it to load the list of trusted facet identifiers from the□ specified **D**RI. The FIDO UAF Client must only accept the request, if the facet identifier of the caller ⊡atches one of the trusted facet identifiers in the ⊡st returned from dereferencing this URI.

The new key pair that the authenticator generates will be associated with this application identifier.

Security Relevance: The application identifier is used by the FIDO UAF Client to verify the eligibility of an application to trigger the use of a specific Huth.Key. See [FIDOAppIDAndFacets]

serverData of type DOMString

string[1..1536]

A session identifier created by the relying party.

NOTE

The relying party can opaquely store things like expiration times for the registration session, protocol version used and other useful information in serverData. This data is opaque to FIDO UAF Clients. FIDO Servers may reject a response that is lacking this data or is containing unauthorized modifications to it.

Servers that depend on the integrity of serverData should apply appropriate security measures, as described in Registration Request Generation Rules for FIDO Server and section ServerData and KeyHandle.

exts of type array of *Extension* List of UAF Message Extensions.

3.1.4 Authenticator Attestation ID (AAID) typedef

WebIDL

typedef DOMString AAID;

string[9]

Each authenticator must have an AAID to identify UAF enabled authenticator models globally. The AAID must uniquely identify a specific authenticator model within the range of all UAF-enabled authenticator models made by all authenticator vendors, where authenticators of a specific model must share identical security Characteristics within the model (see Security Considerations).

The AAID is a string with format "V#M", where

"#" is a separator

"V" indicates the authenticator Vendor Code. This code consists of 4 hexadecimal digits.

"M" indicates the authenticator Model Code. This code consists of 4 hexadecimal digits.

The Augmented BNF [ABNF] for the AAID is:

```
AAID = 4(HEXDIG) "#" 4(HEXDIG)
```

NOTE

HEXDIG is case insensitive, i.e. "03EF" and "03ef" are identical.

The FIDO Alliance is responsible for assigning authenticator vendor Codes.

Authenticator vendors are responsible for assigning authenticator model codes to their authenticators. Authenticator vendors must assign unique AAIDs to authenticators with different security characteristics

AAIDs are unique and each of them must relate to a distinct authentication metadata file ([DAFAuthnrMetadata])

NOTE

Adding new firmware/software Deatures, or changing the underlying hardware protection mechanisms will typically change the security characteristics of an authenticator and hence would require a new AAID to be used. Refer to ([UAFAuthnrMetadata]) for more details.

3.1.5 KeyID typedef

WebIDL

typedef DOMString KeyID;

base64url(byte[32...2048])

KeyID is a unique identifier (within the scope of an AID) used to refer to a specific Duth. Key. It is generated by the authenticator and registered with a FIDO Server.

The (AAID, KeyID) tuple must uniquely identify an authenticator's registration for a relying party. Whenever a FIDO Server wants to provide specific information to a particular authenticator it must use the (AAID, KeyID) tuple.

KeyID must be base64url encoded within the UAF message (see above).

During step-up authentication and deregistration operations, the FIDO Server should provide the keyID back to the authenticator for the latter to locate the appropriate user authentication key, and perform the necessary operation with it.

Roaming authenticators which don't have internal storage for, and cannot rely on any ASM to store, generated key handles should provide the key on.assertion.KeyID during the registration operation (see also section ServerData and handle as part of the AuthenticatorRegistrationAsser KeyHandle) and get the key handle back from the FIDO Server during the step-up authentication (in the MatchCriteria dictionary which is part of the policy) or deregistration operations (see [UAFAuthnrCommands] for more details).

The exact structure and content of a KeyID is specific to the authenticator implementation.

3.1.6 ServerChallenge typedef

WebIDL

typedef DOMString ServerChallenge;

base64url(byte[8...64])

serverChallenge is a server-provided random challenge. Security Relevance: The challenge is used by the FIDO Server to verify whether an incoming response is new, or has already been processed. See section <u>Replay Attack Protection</u> for more details.

The serverchallenge should be mixed into the entropy pool of the authenticator. Security Relevance: The FIDO Server should provide a challenge containing strong cryptographic randomness whenever possible. See section <u>Server Challenge and Random Numbers</u>.

NOTE

The minimum challenge length of 8 bytes follows the requirement in [SP800-63] and is equivalent to the 20 decimal digits as required in [RFC6287].

NOTE

The maximum length has been defined such that SHA-512 output can De used without truncation.

NOTE

The mixing of multiple sources of randomness is recommended to improve the quality of the random numbers generated by the authenticator, as described in [RFC4086].

3.1.7 FinalChallengeParams dictionary

```
WebIDL

dictionary FinalChallengeParams {
    required DOMString appID;
    required ServerChallenge challenge;
    required DOMString facetID;
    required ChannelBinding;
};
```

3.1.7.1 Dictionary FinalChallengeParams Members

appID of type required DOMString

string[1..512]

The value must be taken from the appID field $\Box f$ the operationHeader

challenge of type required ServerChallenge

The value must be taken from the challenge field of the request (De.g. RegistrationRequest.challenge, AuthenticationRequest.challenge).

facetID of type required DOMString

string[1..512]

The value is determined by the FIDO UAF Client and it depends on the calling application. See [FIDOAppIDAndFacets] for more details. Security Relevance: The facetID is determined by the FIDO UAF Client and verified against the list of trusted facets retrieved by dereferencing the appID of the calling application.

channelBinding of type required ChannelBinding

Contains the TLS information to be sent by the FIDO Client to the FIDO Server, binding the TLS channel to the FIDO operation.

3.1.8 TLS ChannelBinding dictionary

ChannelBinding contains channel binding information [RFC5056].

NOTE

Security Relevance: The channel binding may be verified by the FIDO Server in order to detect and prevent MITM attacks.

At this time, the following channel binding methods are supported:

- TLS ChannellD (cid_pubkey) [ChannellD]
- serverEndPoint [RFC5929]
- tlsServerCertificate [■FC5929]
- tlsUnique [RFC5929]

- 1. If data related to any of the channel binding methods, described here, is available to the FIDO UAF Client (i.e. included in this dictionary), it must be used according to the relevant specification .D
- 2. All channel binding methods described here must be supported by the FIDO Server. The FIDO Servermay reject operations if the channel binding cannot be verified successfully.

NOTE

- If channel binding data is accessible to the web browser or client application, it must be relayed to the FIDO UAF Client in order to follow the assumptions made in [FIDOSecRef]
- If channel binding data is accessible to the web server, it must be relayed to the FIDO Server in order to follow the assumptions made in [FIDOSecRef]. The FIDO Server relies on the web server to provide accurate channel binding information.

WebIDL

dictionary ChannelBinding { DOMString serverEndPoint; DOMString tlsServerCertificate; DOMString tlsUnique; DOMString cid_pubkey; };

3.1.8.1 Dictionary *ChannelBinding* Members

serverEndPoint of type DOMString

The field DerverEndPoint must be set to the base64url-encoded hash of the TLS server certificate if this is available. The hash function must be selected as follows:

- 1. if the certificate's AgnatureAlgorithm uses a single hash function and that hash function is either MD5 [RFC1321] or SHA-1 [RFC6234], then use SHA-256 [FIPS180-4];
- 2. if the certificate's BignatureAlgorithm uses a single hash function and that hash function is neither MD5 nor SHA-1, then use the hash function associated with the certificate's signature
- 3. if the certificate's gnatureAlgorithm uses no hash functions, or uses multiple hash functions, then this channel binding type's channel bindings are undefined at this time (updates to this channel Dinding type may occur to address this issue if it ever arises)

This field foust be absent if the TLS server certificate is not available to the processing entity (e.g., the FIDO UAF Client) or the hash function cannot be determined as described.

tlsServerCertificate of type DOMString

This field must be absent if the TLS server certificate is not available to the FIDO UAF Client.

This field fust be set to the base64url-encoded, DER-encoded TLS server certificate, if this data is available to the FIDO UAF Client.

tlsUnique of type DOMString nust be set to the base64url-encoded TLS channel Finished structure. It must, however, be absent, if this data is not available to the FIDO UAF Client [RFC5929].

cid pubkey of type DOMString

must be absent if the client TLS stack doesn't provide TLS ChannelID [ChannelID] information to the processing entity (e.g., the web browser or client application)

must be set to "unused" if TLS ChannelID information is supported by the client-side TLS stack but has not been signaled by the TLS (web) server

Otherwise, it must be set to the base64url-encoded serialized [RFC4627] JWKKey structure using UTF-8 encoding.

3.1.9 JwkKey dictionary

JWKKey is a dictionary representing a JSON Web Key encoding of an elliptic curve public key [JWK].

This public key is the ChannelID public key minted by the client TLS stack for the particular relying party. [ChannelID] stipulates using only a particular elliptic curve, and the particular coordinate type.

WebIDL

```
dictionary JwkKey {
    required DOMString kty = "EC";
    required DOMString crv = "P-256";
       required DOMString x;
       required DOMString y;
};
```

3.1.9.1 Dictionary JwkKey Members

kty of type required DOMString, defaulting to "EC' Denotes the key type used for Channel ID. At this time only elliptic curve is supported by [ChannelID], so it must be set to "EC" [JWA].

crv of type required DOMString, defaulting to "P-256" Denotes the elliptic curve on which this public key is defined. At this time only the NIST curve Decp256r1 is supported by [ChannelID], so the crv parameter must be set to "P-256".

x of type required DOMString

Contains the base64url-encoding of the x coordinate of the public key (big-endian, 32-byte value).

y of type required DOMString

Contains the base64url-encoding of the y coordinate of the public key (big-endian, 32-byte value).

3.1.10 Extension dictionary

FIDO extensions can appear in several places, including the UAF protocol messages, authenticator commands, or in the assertion signed by the authenticator.

Each extension has an identifier, and the namespace for Extension identifiers is FIDO UAF global (i.e. doesn't Extension of the message where the extension is present).

Extensions can be defined in a way such that a processing Entity which doesn't understand the meaning of a specific Extension must abort processing, or they can be specified in a way that unknown extension can (safely) be ignored.

Extension processing rules are defined in each section where extensions are allowed.

Generic extensions used in various operations.

```
WebIDL
dictionary Extension {
    required DOMString id;
    required DOMString data;
    required boolean
    fail_if_unknown;
};
```

3.1.10.1 Dictionary Extension Members

id of type required DOMString string[1..32].

Identifies the extension.□

data of type required DOMString Contains arbitrary data with a semantics agreed between server and client. The data is base64url-encoded.

This field may be empty.

fail if unknown of type required boolean

Indicates whether unknown extensions must be ignored (false) or must lead to an error (true).

- A value of false indicates that unknown extensions must be ignored
- A value of true indicates that unknown extensions must result in an error.

NOTE

The FIDO UAF Client might (a) process an extension or (b) pass the extension through to the ASM. Unknown extensions must be passed through.

The ASM might (a) process an extension or (b) pass the extension through to the FIDO authenticator. Unknown extensions must be passed through.

The FIDO authenticator must handle the extension or ignore it (only if it doesn't know how to handle it *and* <u>fail_if_unknown</u> is not set). If the FIDO authenticator doesn't understand the meaning of the extension and <u>fail_if_unknown</u> is set, it must generate an error (see definition of <u>fail_if_unknown</u> above).

When passing through an extension to the next entity, the fail_if_unknown flag Thust be preserved (see [UAFASM] [UAFAuthnrCommands]).

FIDO protocol messages are not signed. If the security depends on an extension being known or processed, then such extension should be accompanied by a related (and signed) extension in the authenticator assertion (e.g. **TAG_UAFV1_REG_ASSERTION, TAG_UAFV1_AUTH_ASSERTION**). If the security has been increased (e.g. the FIDO authenticator according to the description in the metadata statement accepts multiple fingers but in this specific case indicates that the finger used at registration **Q** as also used for authentication) there is no need to mark the extension as **fai1_if_unknown** (i.e. tag 0x3E12 should be used **UAFAuthnrCommands**]). If the security has been degraded (e.g. the FIDO authentication according to the description in the metadata statement accepts only the finger used at registration for **B** but hentication but in this specific case indicates that a different finger was used **D** authentication) the extension must be marked as **fai1_if_unknown** (i.e. tag 0x3E11 must be used [UAFAuthnrCommands]).

3.1.11 MatchCriteria dictionary

WebIDL

Represents the matching criteria to be used in the server policy.

The MatchCriteria object is considered to match an authenticator, if *all* fields in the object are considered to match (as indicated in the particular fields).

```
dictionary MatchCriteria {
                          aaid;
     AAID
                          vendorID
     DOMString[]
                          keyIDs;
userVerification;
keyProtection;
     KeyID[]
     unsigned long
     unsigned short
                          matcherProtection;
attachmentHint;
     unsigned short
     unsigned long
     unsigned short
                          tcDisplay;
     unsigned short[] authenticationAlgorithms;
                          assertionSchemes;
     DOMString[]
     unsigned short[] attestationTypes;
unsigned short authenticatorVersion;
     Extension[]
                          exts;
};
```

aaid of type array of AAID

List of AAIDs, causing matching to be restricted to certain AAIDs.

The match succeeds if at least one AAID entry in this array matches AuthenticatorInfo.aaid [UAFASM].

NOTE

This field corresponds to IntradataStatement.aaid [UAFAuthnrMetadata].

vendorID of type array of DOMString

The vendorID causing matching to be restricted to authenticator models of the given vendor. The first 4 characters of the AAID are the vendorID (see **AAID**).

The match succeeds if at least one entry in this array matches the first 4 Characters of the AuthenticatorInfo.aaid [UAFASM].

NOTE

This field corresponds to the first 4 Characters of MetadataStatement.aaid [UAFAuthnrMetadata].

keyIDs of type array of KeyID

A list of authenticator KeyIDs causing matching to be restricted to a given set of keyID instances. (see [UAFRegistry]).

This match succeeds if at least one entry in this array matches.

NOTE

This field corresponds to **AppRegistration.keyIDs** [UAFASM].

userverification Of type unsigned long

A set of 32 bit flags which may be set if matching should be restricted by the user verification method (see WAFRegistry]).

NOTE The match with AuthenticatorInfo.userVerification ([UAFASM]) succeeds, if the following condition holds (written in Java):					
if ()	<pre>// They are equal (AuthenticatorInfo.userVerification == MatchCriteria.userVerification) // USER_VERIFY_ALL is not set in both of them and they have at least one common bit set (((AuthenticatorInfo.userVerification & USER_VERIFY_ALL) == 0) && ((MatchCriteria.userVerification & USER_VERIFY_ALL) == 0) && ((AuthenticatorInfo.userVerification & MatchCriteria.userVerification) != 0))</pre>				

NOTE

This field value can be derived from **WetadataStatement.userVerificationDetails** as follows:

- 1. if MetadataStatement.userVerificationDetails Contains multiple entries, then:
 - if one or more entries <u>MetadataStatement.userVerificationDetails[i]</u> contain multiple entries, then: stop, direct derivation is not possible. Must generate <u>MatchCriteria</u> object by providing a list of matching AAIDs.
 - 2. if all entries MetadataStatement.userVerificationDetails[i] only contain a single entry, then: combine all entries MetadataStatement.userVerificationDetails[0][0].userVerification to MetadataStatement.userVerificationDetails[N-1][0].userVerification into a single value using a bitwise OR operation.
- 2. if MetadataStatement.userVerificationDetails contains a single entry, then: combine all entries MetadataStatement.userVerificationDetails[0][0].userVerification to MetadataStatement.userVerificationDetails[0] [N-1].userVerification into a single value using a bitwise OR operation and additionally set the flag ISER VERIFY ALL.

This method doesn't allow matching authenticators implementing complex combinations of user verification methods, such as Drn AND (Fingerprint OR Speaker Recognition) (see above derivation rules). If such specific match rules are required, they need to be specified by providing the AAIDs of the matching authenticators.

keyProtection of type unsigned short

A set of 16 bit flags which may be set if matching should be restricted by the key protections used (see [UAFRegistry]).

This match succeeds, if at least one of the bit flags matches the Dalue of AuthenticatorInfo.keyProtection [UAFASM].

NOTE

This field corresponds to MetadataStatement.keyProtection [UAFAuthnrMetadata].

matcherProtection Of type unsigned short

A set of 16 bit flags which may be set if matching should be restricted by the matcher protection (see [UAFRegistry]).

The match succeeds if at least one of the bit flags matches the Walue of AuthenticatorInfo.matcherProtection [UAFASM].

NOTE

This field corresponds to the DetadataStatement.matcherProtection metadata statement. See [UAFAuthnrMetadata].

attachmentHint of type unsigned long

A set of 32 bit flags which may be set if matching Ehould be restricted by the authenticator attachment mechanism (see [UAFRegistry]).

This field is considered to match, if at least one of the bit flags matches the value of ArthenticatorInfo.attachmentHint [UAFASM].

NOTE

This field corresponds to the LetadataStatement.attachmentHint metadata statement.

tcDisplay of type unsigned short

A set of 16 bit flags which may be set if matching Should be restricted by the transaction confirmation Display availability and type. (see [UAFRegistry])

This match succeeds if at least one of the bit flags matches the Walue of AuthenticatorInfo.tcDisplay [UAFASM].

NOTE

This field corresponds to the DetadataStatement.tcDisplay metadata statement. See [UAFAuthnrMetadata].

authenticationAlgorithms of type array of unsigned short

An array containing values of supported authentication algorithm TAG values (see [UAFRegistry], prefix ILF_ALG_SIGN) if matching should be restricted by the supported authentication algorithms.

This match succeeds if at least one entry in this array matches the AuthenticatorInfo.authenticationAlgorithm [UAFASM].

NOTE

This field corresponds to the DetadataStatement.authenticationAlgorithm metadata statement. See [UAFAuthnrMetadata].

assertionSchemes of type array of DOMString

A list of supported assertion schemes if matching should be restricted by the supported schemes.

See section UAF Supported Assertion Schemes for details.

This match succeeds if at least one entry in this array matches AuthenticatorInfo.assertionScheme [UAFASM].

NOTE

This field corresponds to the DetadataStatement.assertionScheme metadata statement. See [UAFAuthnrMetadata].

attestationTypes of type array of unsigned short An array containing the preferred attestation TAG values (see [UAFRegistry], prefix EAG_ATTESTATION). The order of items must be preserved. The most-preferred attestation type comes first.

This match succeeds if at least one entry in this array matches one entry in AuthenticatorInfo.attestationTypes [UAFASM].

NOTE

This field corresponds to the Hatatatatement.attestationTypes metadata statement. See [UAFAuthnrMetadata].

authenticatorversion of type unsigned short

Contains an authenticator version number, if matching should be restricted by the authenticator version in use.

This match succeeds if the value is lower or equal to the field AthenticatorVersion included in TAG_UAFV1_REG_ASSERTION OF TAG_UAFV1_AUTH_ASSERTION or a corresponding value in the case of a different assertion scheme.

NOTE

Since the semantic of the authenticator Version depends on the AAID, the field Authenticator Version should always be combined with a single aaid in MatchCriteria.

This field corresponds to the AtadataStatement.authenticatorVersion metadata statement. See [UAFAuthnrMetadata].

exts of type array of Extension

Extensions for matching policy.

3.1.12 Policy dictionary

Contains a specification of accepted Buthenticators and a specification of disallowed Buthenticators.

```
WebIDL
  dictionary Policy {
    required MatchCriteria[][] accepted;
    disallowed;
  };
```

3.1.12.1 Dictionary Policy Members

This field is a two-dimensional array describing the Dequired authenticator characteristics for the server to accept either a FIDO registration, or authentication operation for a particular purpose.

This two-dimensional array can be seen as a list of sets. List elements (i.e. the sets) are alternatives (OR condition).

All elements within a set must be combined:

The first array index indicates OR conditions (i.e. the list). Any set of authenticator(s) satisfying these MatchCriteria in the first index is acceptable to the server for this operation.

Sub-arrays of <u>MatchCriteria</u> in the second index (i.e. the set) indicate that multiple authenticators (i.e. each set element) must be registered or authenticated to be accepted by the server.

The <u>MatchCriteria</u> array represents ordered preferences by the server. Servers <u>must</u> put their preferred authenticators first, and FIDOD UAF Clients should respect those preferences, either by presenting authenticator options to the user in the same order, or by offering to perform the operation using only the highest-preference authenticator(s).

disallowed of type array of MatchCriteria

Any authenticator that matches any of <u>MatchCriteria</u> contained in the field disallowed **Dust** be excluded from eligibility for the operation, regardless of whether it matches any <u>MatchCriteria</u> present in the <u>accepted</u> list, or not.

3.2 Processing Rules for the Server Policy

This section is normative.

The FIDO UAF Client must follow the following rules while parsing server policy:

1. During registration:

- 1. <u>Policy.accepted</u> is a list of combinations. Each combination indicates a list of criteria for authenticators that the server wants the user to register.
- 2. Follow the priority of items in Policy.accepted[][]. The lists are ordered with highest priority first.
- 3. Choose the combination whose criteria best match the features of the currently available authenticators
- 4. Collect information about available authenticators
- 5. Ignore authenticators which match the policy.disallowed criteria
- 6. Match collected information with the matching criteria imposed in the policy (see MatchCriteria dictionary for more details on matching)
- 7. Guide the user to register the authenticators specified in the Ehosen combination
- 2. During authentication and transaction confirmation:

NOTE

Policy.accepted is a list of combinations. Each combination indicates a set of criteria which is enough to completely authenticate the current pending operation

- 1. Follow the priority of items in Policy.accepted[][]. The lists are ordered with highest priority first.
- 2. Choose the combination whose criteria best match the features of the currently available authenticators
- 3. Collect information about available authenticators
- 4. Ignore authenticators which meet the **Policy.disallowed** criteria
- 5. Match collected information with the matching criteria described in the policy
- 6. Guide the user to authenticate with the authenticators specified In the chosen combination
- 7. A pending operation will be approved by the server only after all criteria of a single combination are entirely met

3.2.1 Examples

This section is non-normative.

```
EXAMPLE 1: Policy matching either a FPS-, or Face Recognition-based Authenticator

{
    "accepted":
    [{ "userVerification": 2}],
    [{ "userVerification": 16}]
    ]
}

EXAMPLE 2: Policy matching authenticators implementing FPS and Face Recognition as alternative combination of user verification methods.□
    {
        "accepted":
        [{ "userVerification": 18}]
    }
}
```

Combining these two bit-flags and the flag **IBER_VERIFY_ALL** (USER_VERIFY_ALL = 1024) into a single **userVerification** value would match authenticators implementing FPS and Face Recognition as a *mandatory* combination of user verification methods.

EXAMPLE 3: Policy matching authenticators implementing FPS and Face Recognition as mandatory combination of user verification methods.

The next example requires two authenticators to be used:

EXAMPLE 4: Policy matching the combination of a FPS based and a Face Recognition based authenticator



Other criteria can be specified in addition to the DerVerification:

```
EXAMPLE 5: Policy requiring the combination of a bound FPS based and a bound Face Recognition based authenticator
```

```
{
    "accepted":
    [
    [
    {
        "userVerification": 2, "attachmentHint": 1},
        {
        "userVerification": 16, "attachmentHint": 1}
        ]
    ]
}
```

The policy for accepting authenticators of vendor with ID1234 only is as follows:

```
EXAMPLE 6: Policy accepting all authenticators from vendor with ID 1234
{
    "accepted":
    [ [{ "vendorID": "1234"}]
}
```

3.3 Version Negotiation

The UAF protocol includes multiple versioned constructs: UAF protocol version, the version of Key Registration Data and Signed Data objects (identified by their respective tags, see [DAFRegistry]), and the ASM version, see [UAFASM].

NOTE

The Key Registration Data and Signed Data objects have to be parsed and verified by the FIDO Server. This verification is only possible if the FIDO Server understands their encoding and the content. Each UAF protocol version supports a set of Key Registration Data and SignedData object versions (called Assertion Schemes). Similarly each of the ASM versions supports a set Assertion Scheme versions.

As a consequence the FIDO UAF Client must select the authenticators which will generate the appropriately versioned constructs.

For version negotiation the FIDO UAF Client must perform the following steps:

- 1. Create a set (rc_version_set) of version pairs, ASM version (assm_version) and UAF Protocol version (upv) and add all pairs supported by the FIDO UAF Client into rc_version_set)
 - e.g. [{upv1, asm_version1}, {upv2, asm_version1}, ...]
- 2. Intersect <u>rc_version_set</u> with the set of upv included in UAF Message (i.e. keep only those pairs where the upv value is also contained in the UAF Message).
- 3. Select authenticators which are allowed by the UAF Message Policy. For each authenticator:
 - Construct a set (Authnr_Version_Set) of version pairs including authenticator supported asm_version and the compatible upv(s).
 - e.g. [{upv1, asm_version1}, {upv2, asm_version1}, ...]
 - Intersect Authnr_Version_Set with FC_Version_Set and select highest version pair from it.
 - Take the pair where the upv is highest. In all these pairs leave only the one with highest asm_version.
 - · Use the remaining version pair with this authenticator

NOTE

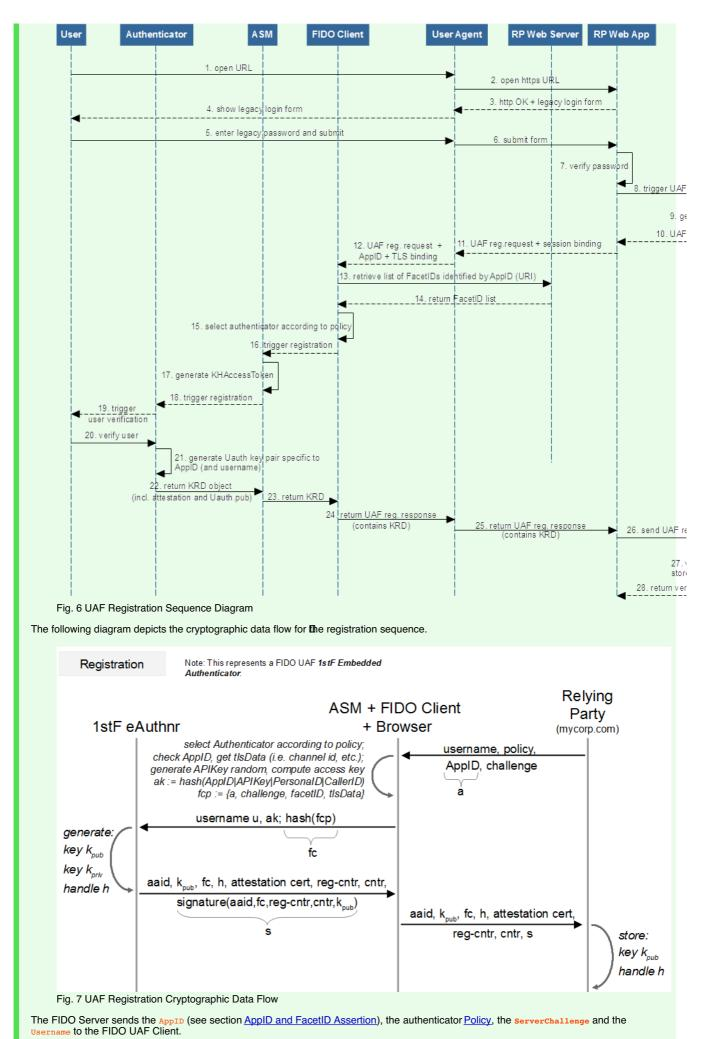
Each version consists of major and minor fields. In order to compare two versions - compare the Major fields and if they are equal Expanse the Minor fields.

Each UAF message contains a version field Iv. UAF Protocol version negotiation is always between FIDO UAF Client and FIDO Server.

3.4 Registration Operation

NOTE

The Registration operation allows the FIDO Server and the FIDO Authenticator to agree on an authentication key.



The FIDO UAF Client computes the **FinalChallengeParams** (FCH) from the **ServerChallenge** and some other values and sends the **AppID**, the **FCH** and the **Username** to the authenticator.

The authenticator creates a Key Registration Data object (e.g. TAC_UAFV1_KRD, see [UAFAuthnrCommands]) containing the hash of FCH, the newly generated user public key (UAuth.pub) and some other values and signs it (see section <u>Authenticator Attestation</u> for more details). This KRD object is then cryptographically verified by the FIDO Server.

3.4.1 Registration Request Message

UAF Registration request message is represented as an array of dictionaries. Each dictionary contains an registration request for a specific protocol version. The array must not contain two dictionaries of the same protocol version. For version "1.0" the request is defined as RegistrationRequest dictionary.

```
EXAMPLE 7: UAF Registration Request
   [{
        "header": {
           "upv": {
"major": 1,
             "minor": 0
   {
                  "userVerification": 512,
                  "keyProtection": 1,
"tcDisplay": 1,
"authenticationAlgorithms": [
                    1
                 ],
"assertionSchemes": [
"UNEVITLY"
                  1
               }
             1,
             [
               {
                  "userVerification": 4,
                  "keyProtection": 1,
"tcDisplay": 1,
                  "authenticationAlgorithms": [
                    1
                  ],
"assertionSchemes": [
                    "UAFV1TLV"
                  1
               }
             1,
             [
               {
                  "userVerification": 4,
                  "keyProtection": 1,
"tcDisplay": 1,
                  "authenticationAlgorithms": [
2
                  1
               }
             1,
             ĺ
               {
                  "userVerification": 2,
                  "keyProtection": 4,
"tcDisplay": 1,
"authenticationAlgorithms": [
                    2
                  1
               }
             1,
             ĺ
               {
                  "userVerification": 4,
                  "keyProtection": 2,
"tcDisplay": 1,
"authenticationAlgorithms": [
                    1,
3
                  ]
               }
             1,
             [
               {
                  "userVerification": 2,
"keyProtection": 2,
"authenticationAlgorithms": [
                    2
                  ]
               }
             ],
             ſ
               {
                  "userVerification": 32,
                  "keyProtection": 2,
                  "assertionSchemes": [
"UAFV1TLV"
                  ]
               },
               {
                  "userVerification": 2,
"authenticationAlgorithms": [
                    1,
3
                  1,
                   'assertionSchemes": [
                     UAFV1TLV
                  1
```



3.4.2 RegistrationRequest dictionary

RegistrationRequest contains a single, versioned, registration request.

```
WebIDL
dictionary RegistrationRequest {
    required OperationHeader header;
    required ServerChallenge challenge;
    required DOMString username;
    required Policy policy;
};
```

3.4.2.1 Dictionary **RegistrationRequest** Members

```
header of type required OperationHeader
Operation header. Header.op must be "Reg"
```

```
challenge of type required ServerChallenge
Server-provided challenge value
```

```
username of type required DOMString
    string[1..128]
```

A human-readable user name intended to allow the user to distinguish and select from among different accounts at the same relying party

```
policy of type required Policy
```

Describes which types of authenticators are acceptable for this registration operation

3.4.3 AuthenticatorRegistrationAssertion dictionary

Contains the authenticator's response to a RegistrationRequest message:

```
WebIDL

dictionary AuthenticatorRegistrationAssertion {
    required DOMString
    DisplayPNGCharacteristicsDescriptor[] tcDisplayPNGCharacteristics;
    Extension[]
    };
```

3.4.3.1 Dictionary AuthenticatorRegistrationAssertion Members

assertionScheme of type required DOMString

The name of the Assertion Scheme used to encode the assertion. See <u>UAF Supported Assertion Schemes</u> for details.

NOTE

This assertionScheme is not part of a signed object and hence considered the suspected assertionScheme.

assertion of type required DOMString

4096]) Contains the TAG_UAFV1_REG_ASSERTION object containing the assertion scheme specific MeyRegistrationData (KRD) object which in turn contains the newly generated uauth.pub and is signed by the Attestation Private Key.

This assertion must be generated by the authenticator and it must be used only in this Registration operation. The format of this assertion can vary from one assertion scheme to another (e.g. for "UAFV1TLV" assertion scheme it must be TAG_UAFV1_KRD).

tcDisplayPNGCharacteristics of type array of DisplayPNGCharacteristicsDescriptor Supported transaction PNG type [UAFAuthnrMetadata]. For the definition of the DisplayPNGCharacteristicsDescriptor structure See [UAFAuthnrMetadata].

exts of type array of *Extension* Contains Extensions prepared by the authenticator

3.4.4 Registration Response Message

A UAF Registration response message is represented as an array of dictionaries. Each dictionary contains a registration response for a specific protocol version. The array must not contain two dictionaries of the same protocol version. For version "1.0" the response is defined as

EXAMPLE 8: Registration Response
[{ "assertions": [
<pre>"assertion": "AT7UAgM-sQALLgkAQUJDRCNBQkNEDi4HAAABAQEAAAEKLiAA9t "assertion": "AT7UAgM-sQALLgkAQUJDRCNBQkNEDi4HAAABAQEAAAEKLiAA9t BzZC64ecgVQBGSQb5QtEIPC8-Vav4HeHLZDfLLaugJLiAAZMCPn92yHv1Ip-iCiBb6i4ADq6 ZOv569KFQCvYSJfNgNLggAAQAAAEAAAAMLkEABJsvEtUSVKh7LmYHhJ2Fm3kHU-OCdWiUY VijgYa8lMfkjQ126UiHbKP9_nRzIN9anprHqDGcR6q7020q_yctZAHPjUCBi5AACv8L7Y1NM x10gPnszG06LFqZFmmRkhtV0TIWuMqYxd1j00wxam7i5qdEal9usfpHF29RGI_WHxINkHB FfvAwFLu0BMIIB6TCCAY8CAQEwcQYHKoZIzj0EATB7MQswCQYDVQQEwJUUZELMAkGA1UECA wCQ0Exc2AJBgNVBAcMA1BBMRAwDgYDVQQKDAdOTkwsSW5jMQ0wCwYDVQQLDAREQU4XHRMwEQ YDVQQDDApOTkwsSW5jIENBMRwwGqYJKoZIhvCNAQKBFg1ubmxAz21haWvuY29tHB4XDTE0MD gyODIXMzU0MFoXDTE3MDUyNDIXMzU0MFowgYXC2AJBgNVBAYTA1VTMQswCQYDVQQIDAJDQT EWMBQGA1UEBwwNU2FuIEZYW5jaXNjbzEQMA4GA1UECgwHTk5MLEluYzeNMasGA1UEcwwERE FOMTETMBEGA1UEAwwKTk5MLEluYyBOQTECMBoGCSGGSI53DgDJARNNbm5sQdctYMlsLmNvbT BZMBBGBydGSM49AgEGCGGSM49AWEHA01ABCGBt3CIjnDowzSiF662EAFYXNDUSWX0YzqIP im00Wg9FFdUYCa6AgKjn1R99Ek2d803SGKR0ivnavmdVH-snEwCQYHK0ZIzj0EAQNJADBGAi EAzaQujXnSS9AIAh61626ydypLVTsTnBzqGJ4ypIqy_qUCIQCFsu0EGcRV-o4GHPBph_VMrG 3NpYh2CRYjBAim_cSNm0", "assertionScheme": "UAFV1TLV"</pre>
}], "fcParams": "eyJhcHBJRCI6Imh0dHBzOi8vdWFmLXRlc3QtMS5ub2tub2t0ZXN0LmN
vbTo4NDQzL1NhbXBsZUFwcC91YWYvZmFjZXRzIiwiY2hhbGxlbmdlIjoiSDlpVz15QTlhQVh GX2xlbFFvaV9EaFVrNTE0QWQ4VHF2MHpDbkNxS0RwbyIsImNoYW5uZWxCaW5kaW5nIjp7fSw iZmFjZXRJRCI6ImNvbS5ub2tub2suYW5kcm9pZC5zYW1wbGVhcHAifQ",
<pre>"header": { "appID": "https://uaf-test-1.noknoktest.com:8443/SampleApp/uaf/facets", "op": "Reg",</pre>
<pre>"serverData": "IjycjPZYiWMaQltKLrJROiXQHmYGOtSSYGjP5mgjsDaM17RQgq0 dl3NNDDTx9d-aSR_6hGgclrU2F2Yj-12S67v5VmQHj4eWVseLulHdpk2v_hHtKSvv_DFqL4n 2IiUY6XZWVbonvg",</pre>
) }]
NOTE

NOTE

Line breaks in fcParams have been inserted for improving readability.

3.4.5 RegistrationResponse dictionary

Contains all fields related to the registration response.

WebIDL		
dictionary Registr	ationResponse {	
required Opera	tionHeader	header;
required DOMSt	ring	fcParams;
required Authe	nticatorRegistrationAssertion[]	
};		

3.4.5.1 Dictionary RegistrationResponse Members

```
header of type required OperationHeader
     Header.op must be "Reg".
```

fcParams of type required DOMString

The base64url-encoded serialized [RFC4627] FinalchallengeParams using UTF8 encoding (see FinalChallengeParams dictionary) which contains all parameters required for the server to verify the Final Challenge.

assertions of type array of required AuthenticatorRegistrationAssertion Response data for each Authenticator being registered.

3.4.6 Registration Processing Rules

3.4.6.1 Registration Request Generation Rules for FIDO Server

The policy contains a two-dimensional array of allowed Matchcriteria (see Policy). This array can be considered a list (first dimension) of sets

(second dimension) of authenticators (identified by <u>MatchCriteria</u>). All authenticators in a specific set **D**ust be registered simultaneously in order to match the policy. But any of those sets in the list are valid, as the list elements are alternatives.

The FIDO Server must follow the following steps:

- 1. Construct appropriate authentication policy p
 - 1. for each set of alternative authenticators do
 - 1. Create an array of MatchCriteria objects, containing the set of authenticators to be registered simultaneously that need to be identified by Beparate MatchCriteria objects m.
 - 1. For each collection of authenticators a to be registered simultaneously that can be identified by the Same rule, create a MatchCriteria object m, where
 - m.aaid may be combined with (one or more of)m.keyIDs, m.attachmentHint, m.authenticatorVersion, and m.exts, but m.aaid must not be combined with any other match criteria field.
 - If m.aaid is not provided at least m.authenticationAlgorithms and m.assertionSchemes must be provided
 - 2. Add m to v, e.g. v[j+1]=m.
 - 2. Add v to p.allowed, e.g. p.allowed[i+1]=v
 - 2. Create MatchCriteria objects m[] for all disallowed Authenticators.
 - 1. For each already registered AAID for the current user
 - 1. Create a MatchCriteria object m and add AAID and corresponding KeyIDs to m.aaid and m.KeyIDs.

The FIDO Server must include already registered AAIDs and KeyIDs into field .disallowed to hint that the client should not register these again.

2. Create a MatchCriteria object m and add the AAIDs of all disallowed Authenticators to m.aaid.

The status (as provided in the metadata TOC (Table-of-Contents file) [DAFMetadataService]) of some authenticators might be unacceptable. Such authenticators should be included in p.disallowed.

- 3. If needed create MatchCriteriam for other disallowed criteria (e.g. unsupported authenticationAlgs)
- 4. Add all m to p.disallowed.
- 2. Create a RegistrationRequest object r with appropriate r.header for each supported version, and
- 1. FIDO Servers should not assume any implicit integrity protection of r.header.serverData.

FIDO Servers that depend on the integrity of r.header.serverData should apply and verify a cryptographically secure Message Authentication Code (MAC) to serverData and they should also cryptographically bind serverData to the related message, e.g. by reincluding r.challenge, see also section <u>ServerData and KeyHandle</u>.

NOTE

All other FIDO components (except the FIDO server) will treat r.header.serverData as an opaque value. As a consequence the FIDO server can implement any suitable cryptographic protection method.

- 2. Generate a random challenge and assign it to r.challenge
- 3. Assign the username of the user to be registered to r.username
- 4. Assign p to r.policy.
- 5. Append r to the array o of message with various versions (RegistrationRequest)
- 3. Send o to the FIDO UAF Client

3.4.6.2 Registration Request Processing Rules for FIDO UAF Clients

The FIDO UAF Client must perform the following steps:

- 1. Choose the message m with major version 1 and minor version 0
- 2. Parse the message m
- 3. If a mandatory field in UAF message is not present or a field Desn't correspond to its type and value reject the operation
- 4. Filter the available authenticators with the given policy and present the filtered authenticators to User. Make sure to not Include already registered authenticators for this user specified in DegRequest.policy.disallowed[].keyIDs
- 5. Obtain FacetID of the requesting Application. If the AppID is missing or empty, set the AppID to the FacetID.

Verify that the FacetID is authorized for the AppID according to the algorithms in [FIDOAppIDAndFacets].

- If the FacetID of the requesting Application is not authorized, reject the operation
- 6. Obtain TLS data if it is available
- 7. Create a FinalChallengeParams structure fcp and set fcp.appID, fcp.challenge, fcp.facetID, and fcp.channelBinding appropriately. Serialize [RFC4627] fcp using UTF8 encoding and base64url encode it.
 - FinalChallenge = base64url(serialize(utf8encode(fcp)))
- 8. For each authenticator that matches UAF protocol version (see section Version Negotiation) and user agrees to register:
 - 1. Add AppID, Username, FinalChallenge, AttestationType and all other required fields to the ASMRequest [DAFASM].

The FIDO UAF Client must follow the server policy and find the single preferred attestation type. 🛾 single attestation type must be provided to the ASM.

- 2. Send ASMRequest to the ASM
- 3.4.6.3 Registration Request Processing Rules for FIDO Authenticator

See [UAFAuthnrCommands], section "Register Command".

3.4.6.4 Registration Response Generation Rules for FIDO UAF Client

The FIDO UAF Client must follow the steps:

- 1. Create a RegistrationResponse message
- $2. \ Copy {\tt RegistrationRequest.header} \ into {\tt RegistrationResponse.header} \\$
- 3. Set RegistrationResponse.fcParams to FinalChallenge (base64url encoded serialized and utf8 encoded FinalChallengeParams)
- 4. Append the response from each Authenticator into RegistrationResponse.assertions
- 5. Send RegistrationResponse message to FIDO Server

3.4.6.5 Registration Response Processing Rules for FIDO Server

NOTE

The following processing rules assume that Authenticator supports "UAFV1TLV" assertion scheme. Currently "UAFV1TLV" is the only defined and supported assertion scheme. When a new Essertion scheme is added to UAF protocol - this section will be extended with corresponding processing rules.

The FIDO Server must follow the steps:

- 1. Parse the message
 - 1. If protocol version (RegistrationResponse.header.upv) is not supported reject the operation
 - 2. If a mandatory field in UAF message is not present or a field Desn't correspond to its type and value reject the operation
- 2. Verify that RegistrationResponse.header.serverData, if used, passes any implementation-specific checks against its validity. See also section ServerData and KeyHandle.
- 3. base64url decode RegistrationResponse.fcParams and convert it into an object (fcp)
- 4. Verify each field in fcp and make sure it is valid:□
 - 1. Make sure fcp.appID corresponds to the one stored by the FIDO Server
 - 2. Make sure fcp.challenge has really been generated by the FIDO Server for this operation and it is not expired
 - 3. Make sure fcp.facetID is in the list of trusted FacetIDs FIDOAppIDAndFacets]
 - 4. Make sure fcp.channelBinding is as expected (see section ChannelBinding dictionary)
 - 5. Reject the response if any of these checks fails
- 5. For each assertion a in RegistrationResponse.assertions
 - Parse TLV data from a.assertion assuming it is encoded according to the suspected assertion scheme a.assertionScheme and make sure it contains all mandatory fields (indicated in Authenticator Metadata) it is supposed to Dave and has a valid syntax.
 If it doesn't continue with next assertion
 - 2. Retrieve the AAID from the assertion.

NOTE

The AAID in TAG_UAFV1_KRD is contained in a.assertion.TAG_UAFV1_REG_ASSERTION.TAG_UAFV1_KRD.TAG_AAID.

- 3. Verify that a.assertionScheme matches Metadata(AAID).assertionScheme
 If it doesn't match continue with next assertion
- 4. Verify that the AAID indeed matches the policy specified in the registration request.

NOTE

Depending on the policy (e.g. in the case of AND combinations), it might be required to evaluate other assertions included in this **RegistrationResponse** in order to determine whether this AAID matches the policy.

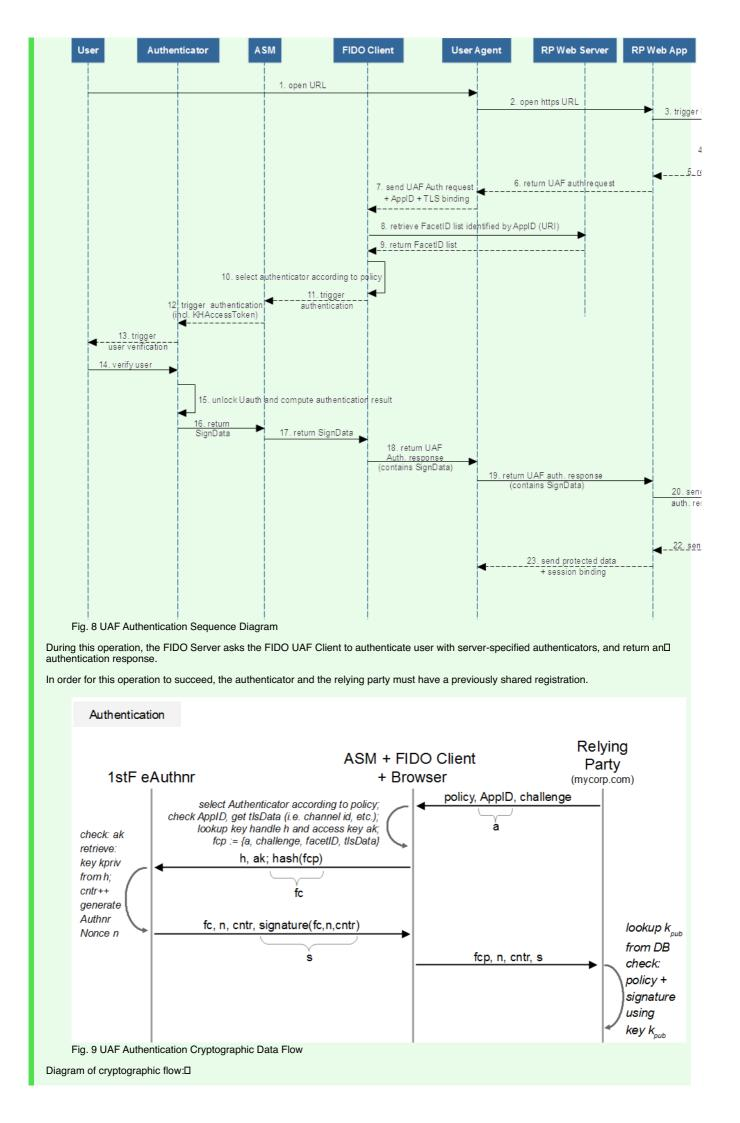
- If it doesn't match the policy continue with next assertion
- 5. Locate authenticator-specific authentication algorithms from the authenticator metadata [UAFAuthnrMetadata] using the AAID.
- 6. Hash RegistrationResponse.fcParams using hashing algorithm suitable for this authenticator type. Look up the hash algorithm in authenticator metadata, field AlthenticationAlgs. It is the hash algorithm associated with the first entry Eelated to a constant with prefixD UAF_ALG_SIGN.
 - FCHash = hash(RegistrationResponse.fcParams)
- 7. if a.assertion contains an object of type $TAG_UAFV1_REG_ASSERTION$, then
 - 1. if a.assertion.TAG UAFV1 REG ASSERTION CONTAINS TAG UAFV1 KRD as first element:
 - 1. Obtain Metadata(AAID).AttestationType for the AAID and make sure that a.assertion.TAG_UAFV1_REG_ASSERTION contains the most preferred attestation tag specified in field MatchCriteria.attestationTypes in RegistrationReguest.policy (if this field is present).D
 - If a.assertion.TAG_UAFV1_REG_ASSERTION doesn't contain the preferred attestation it is recommended to skip this
 assertion and continue with next one
 - 2. Make sure that a.assertion.TAG_UAFV1_REG_ASSERTION.TAG_UAFV1_KRD.FinalChallenge == FCHash
 If comparison fails continue with next assertion
 - 3. Obtain Metadata(AAID).AuthenticatorVersion for the AAID and make sure that it is lower or equal to
 - a.assertion.TAG_UAFV1_REG_ASSERTION.TAG_UAFV1_KRD.AuthenticatorVersion
 - If Metadata (AAID). AuthenticatorVersion is higher (i.e. the authenticator firmware is outdated), I is recommended to
 assume increased risk. See sections "StatusReport dictionary" and "Metadata TOC object Processing Rules" in
 [UAFMetadataService] for more details on this.
 - 4. Check whether a.assertion.TAG_UAFV1_REG_ASSERTION.TAG_UAFV1_KRD.RegCounter is acceptable, i.e. it is either not supported (value is 0) or it is not exceedingly high
 - If a.assertion.TAG_UAFV1_REG_ASSERTION.TAG_UAFV1_KRD.RegCounter is exceedingly high, this assertion might be skipped and processing will continue with next one
 - 5. If a.assertion.TAG_UAFV1_REG_ASSERTION.TAG_UAFV1_KRD CONtains TAG_ATTESTATION_BASIC_FULL tag
 1. If entry AttestationRootCertificates for the AAID in the metadata [UAFAuthnrMetadata] contains at least one

element:

- 1. Obtain contents of all TAG_ATTESTATION_CERT tags from
- a.assertion.TAG_UAFVI_REG_ASSERTION.TAG_ATTESTATION_BASIC_FULL object. The occurrences are ordered (see [UAFAuthnrCommands]) and represent the attestation certificate followed by the related Dertificate chain.D
- 2. Obtain all entries of AttestationRootCertificates for the AAID in authenticator Metadata, field AttestationRootCertificates.
- 3. Verify the attestation certificate and the entire certificate chain up to the Attestation Root Certificate using Certificate Path Malidation as specified in [■FC5280]
 - If verification fails continue with next assertion□
- 4. Verify a.assertion.TAG_UAFV1_REG_ASSERTION.TAG_UAFV1_KRD.TAG_ATTESTATION_BASIC_FULL.Signature using the attestation certificate (obtained before).
 - If verification fails continue with next assertion□
- 2. If Metadata(AAID).AttestationRootCertificates for this AAID is empty continue with next assertion
- 3. Mark assertion as positively verified□
- 6. If a.assertion.TAG_UAFV1_REG_ASSERTION.TAG_UAFV1_KRD contains an object of type TAG_ATTESTATION_BASIC_SURROGATE 1. There is no real attestation for the AAID, so we just assume the AAID is the real one.
 - 2. If entry AttestationRootCertificates for the AAID in the metadata is empty
 - Verify a.assertion.TAG_UAFV1_REG_ASSERTION.TAG_ATTESTATION_BASIC_SURROGATE.Signature Using a.assertion.TAG_UAFV1_REG_ASSERTION.TAG_UAFV1_KRD.TAG_PUB_KEY
 - If verification fails continue with next assertion□
 - 3. If entry <u>AttestationRootCertificates</u> for the AAID in the metadata is not empty continue with next assertion (as the AAID obviously is expecting a different attestation method).
 - 4. Mark assertion as positively verified□
- 7. If a.assertion.TAG_UAFV1_REG_ASSERTION.TAG_UAFV1_KRD contains another TAG_ATTESTATION tag verify the attestation by following appropriate processing rules applicable to that attestation. Currently this document only defines the processing rules for Basic Attestation.
- 2. if a.assertion.TAG_UAFV1_REG_ASSERTION contains a different object than TAG_UAFV1_KRD as first element, then follow the rulesD specific to that object.D
- 3. Extract a.assertion.TAG UAFV1 REG ASSERTION.TAG UAFV1 KRD.PublicKey into PublicKey,
 - a.assertion.TAG_UAFV1_REG_ASSERTION.TAG_UAFV1_KRD.KeyID into KeyID,
 - a.assertion.TAG_UAFV1_REG_ASSERTION.TAG_UAFV1_KRD.SignCounter into SignCounter,
 - a.assertion.TAG_UAFV1_REG_ASSERTION.TAG_UAFV1_KRD.TAG_ASSERTION_INFO.authenticatorVersion into AuthenticatorVersion, a.assertion.TAG_UAFV1_REG_ASSERTION.TAG_UAFV1_KRD.TAG_AAID into AAID.
- 8. if a.assertion doesn't contain an object of type TAG_UAFV1_REG_ASSERTION, then skip this assertion (as in this UAF v1 only TAG_UAFV1_REG_ASSERTION is defined).
- 6. For each positively verified assertion
 - Store PublicKey, KeyID, SignCounter, AuthenticatorVersion, AAID and a.tcDisplayPNGCharacteristics into a record associated with the user's identity. If an entry with the same pair of AAID and KeyID already exists then fail (should never occur).

3.5 Authentication Operation





The FIDO Server sends the AppID (see [FIDOAppIDAndFacets]), the authenticator policy and the serverchallenge to the FIDO UAF Client.

The FIDO UAF Client computes the hash of the FinalChallengeParams, produced from the ServerChallenge and other values, as described in this document, and sends the AppID and hashed FinalChallengeParams to the Authenticator.

The authenticator creates the signedData object (see TAG_UAFV1_SIGNED_DATA in [UAFAuthnrCommands]) containing the hash of the final challenge parameters, and some other values and signs it using the UAuth.priv key. This assertion is then cryptographically verified by the FIDO Server.

3.5.1 Transaction dictionary

WebIDL

Contains the Transaction Content provided by the FIDO Server:

```
dictionary Transaction {
    required DOMString
    required DOMString
    DisplayPNGCharacteristicsDescriptor
};
```

3.5.1.1 Dictionary Transaction Members

```
contentType of type required DOMString
```

Contains the MIME Content-Type supported by the authenticator according its metadata statement (see [UAFAuthnrMetadata]).

This version of the specification only supports the values <code>Lext/plain</code> or <code>image/png</code>.

```
content of type required DOMString
base64url(byte[1...])
```

Contains the base64-url encoded transaction content according to the contentType to be shown to the user.

If contentType is "text/plain" then the contentmust be the base64-url encoding of the ASCII encoded text with a maximum of 200 characters.

tcDisplayPNGCharacteristics of type DisplayPNGCharacteristicsDescriptor Transaction content PNG characteristics. For the definition of the DisplayPNGCharacteristicsDescriptor structure See [UAFAuthnrMetadata]. This field must be present if the contentType is "image/png".

3.5.2 Authentication Request Message

UAF Authentication request message is represented as an array of dictionaries. Each dictionary contains an authentication request for a specific protocol version. The array must not contain two dictionaries of the same protocol version. For version "1.0" the request is defined as AuthenticationRequest dictionary.

```
EXAMPLE 9: UAF Authentication Request
   [ {
       "header": {
    "upv": {
        "major": 1
        "minor": 0
   tpt7g
       [
             {
               "userVerification": 512,
               "keyProtection": 1,
"tcDisplay": 1,
"authenticationAlgorithms": [
                 1
               ],
"assertionSchemes": [
                 "UAFV1TLV
               ]
             }
           1,
             {
               "userVerification": 4,
               "keyProtection": 1,
"tcDisplay": 1,
                "authenticationAlgorithms": [
                 1
               1.
                assertionSchemes": [
"UAFV1TLV"
               1
             }
           1.
             {
               "userVerification": 4,
                "keyProtection": 1,
                'tcDisplav": 1,
               "authenticationAlgorithms": [
                 2
               1
             }
           1,
             {
               "userVerification": 2,
```



3.5.3 AuthenticationRequest dictionary

Contains the UAF Authentication Request Message:

```
WebIDL

dictionary AuthenticationRequest {
    required OperationHeader header;
    required ServerChallenge
    Transaction[]
    required Policy
};
```

3.5.3.1 Dictionary AuthenticationRequest Members

```
header of type required OperationHeader
Header.op must be "Auth"
```

challenge of type required ServerChallenge Server-provided challenge value

transaction of type array of *Transaction* Transaction data to be explicitly confirmed by the user.□ The list contains the same transaction content in various content types and various image sizes. Refer to [UAFAuthnrMetadata] for more information about Transaction Confirmation Display characteristics.

```
policy of type required Policy
      Server-provided policy defining what types of authenticators are Ecceptable for this authentication operation.
```

3.5.4 AuthenticatorSignAssertion dictionary

Represents a response generated by a specific Authenticator:

```
WebIDL
 dictionary AuthenticatorSignAssertion {
      required DOMString assertionSch
     required DOMString assertion;
     Extension[]
                        exts;
 };
```

3.5.4.1 Dictionary AuthenticatorSignAssertion Members

```
assertionScheme of type required DOMString
     The name of the Assertion Scheme used to encode assertion. See UAF Supported Assertion Schemes for details.
        NOTE
        This assertionScheme is not part of a signed object and hence considered the suspected assertionScheme.
```

```
assertion of type required DOMString
      base64ur1(byte[1..4096]) Contains the assertion containing a signature generated by UAuth.priv, i.e. TAG UAFV1 AUTH ASSERTION.
```

exts of type array of Extension Any extensions prepared by the Authenticator

3.5.5 AuthenticationResponse dictionary

Represents the response to a challenge, including the set of signed assertions from registered authenticators.

```
WebIDL
  dictionary AuthenticationResponse {
                                                  header;
      required OperationHeader
required DOMString
                                                   cParams
       required AuthenticatorSignAssertion[] assertions;
  };
```

3.5.5.1 Dictionary AuthenticationResponse Members

header of type required OperationHeader Header.op must be "Auth"

fcParams of type required DOMString The field fcParams is the base64url-encoded serialized [BFC4627] FinalChallengeParams in UTF8 encoding (see FinalChallengeParams dictionary) which contains all parameters required for the server to verify the Final Challenge.

assertions of type array of required AuthenticatorSignAssertion The list of authenticator responses related to this operation.

3.5.6 Authentication Response Message

UAF Authentication response message is represented as an array of dictionaries. Each dictionary contains an authentication response for a specific protocol version. The array must not contain two dictionaries of the same protocol version. For version "1.0" the response is defined as AuthenticationResponse dictionary

EXAMPLE 10: UAF Authentication Response

```
[{
    "assertions": [
```

}

```
],
"fcParams": "eyJhcHBJRCI6Imh0dHBz0i8vdWFmLXRlc3QtMS5ub2tub2t0ZXN0LmN
superstand state and sta
vbTo4NDQzL1NhbXBsZŪFwcC91YWYvZmFjZXRzIiwiY2hhbGxlbmdlIjoiSFExVmtUVVFDMU5
KRE9vNk9PV2R4ZXdyYjlpNVd0aGpmS0llaEZ4cGV1VSIsImNoYW5uZWxCaW5kaW5nIjp7fSw
  iZmFjZXRJRCI6ImNvbS5ub2tub2suYW5kcm9pZC5zYW1wbGVhcHAifQ",
```

```
MXsr_v--
tpt7q",
"upv": {
"major": 1,
"minor": 0
         }
```

}1

Line breaks in fcParams have been inserted for improving readability.

3.5.7 Authentication Processing Rules

3.5.7.1 Authentication Request Generation Rules for FIDO Server

The policy contains a 2-dimensional array of allowed MatchCriteria (see <u>Policy</u>). This array can be considered a list (first dimension) of sets (second dimension) of authenticators (identified by MatchCriteria). All Buthenticators in a specific set **Drust** be used for authentication simultaneously in order to match the policy. But any of those sets in the list are valid, i.e. the list elements are alternatives.

The FIDO Server must follow the steps:

- 1. Construct appropriate authentication policy p
 - 1. for each set of alternative authenticators do
 - 1. Create an 1-dimensional array of MatchCriteria objects v containing the set of authenticators to be used for authentication simultaneously that need to be identified by Separate MatchCriteria objects m.
 - 1. For each collection of authenticators a to be used for authentication simultaneously that can be identified by the Same rule, create a MatchCriteria object m, where
 - m.aaid may be combined with (one or more of)m.keyIDs, m.attachmentHint, m.authenticatorVersion, and m.exts, but
 m.aaid must not be combined with any other match criteria field.
 - If m.aaid is not provided at least m.authenticationAlgorithms and m.assertionSchemes must be provided
 - In case of step-up authentication (i.e. in the case where it is expected the user is already known due to a previous authentication step) every item in <u>Policy.accepted must</u> include the <u>AAID</u> and <u>KeyID</u> of the authenticator registered for this account in order to avoid ambiguities when having multiple accounts at this relying party.

2. Add m to v, e.g. v[j+1]=m.

2. Add v to p.allowed, e.g. p.allowed[i+1]=v

- 2. Create MatchCriteria objects m[] for all disallowed authenticators.
 - 1. Create a MatchCriteria object m and add AAIDs of all disallowed authenticators to m.aaid.

The status (as provided in the metadata TOC [JAFMetadataService]) of some authenticators might be unacceptable. Such authenticators should be included in p.disallowed.

- 2. If needed create MatchCriteriam for other disallowed criteria (e.g. unsupported authenticationAlgs)
- 3. Add all m to p.disallowed.
- 2. Create an AuthenticationRequest object r with appropriate r.header for each supported version, and

1. FIDO Servers should not assume any implicit integrity protection of r.header.serverData. FIDO Servers that depend on the integrity of r.header.serverData should apply and verify a cryptographically secure Message Authentication Code (MAC) to serverData and they should also cryptographically bind serverData to the related message, e.g. by re-including r.challenge, see also section <u>ServerData</u> and <u>KeyHandle</u>.

NOTE

All other FIDO components (except the FIDO server) will treat r.header.serverData as an opaque value. As a consequence the FIDO server can implement any suitable cryptographic protection method.

- 2. Generate a random challenge and assign it tor.challenge
- 3. If this is a transaction confirmation operation look up TransactionConfirmationDisplayContentTypes/
 - TransactionConfirmationDisplayPNGCharacteristics from authenticator metadata of every participating AAID, generate a list of corresponding transaction content and insert the list into r.transaction.
 - If the authenticator reported (a dynamic) AuthenticatorRegistrationAssertion.tcDisplayPNGCharacteristics during Registration it must be preferred over the (static) value specified in the authenticator Metadata.
- 4. Set **r.policy** to our new policy object_P created above, e.g. **r.policy** = **p**.
- 5. Add the authentication request message the array
- 3. Send the array of authentication request messages to the FIDO UAF Client

3.5.7.2 Authentication Request Processing Rules for FIDO UAF Client

The FIDO UAF Client must follow the steps:

- 1. Choose the message with major version 1 and minor version 0
- 2. Parse the message m

• If a mandatory field in the UAF message is not present or a field doesn't correspond to its type and value then reject the fiperation

3. Obtain FacetID of the requesting Application. If the AppID is missing or empty, set the AppID to the FacetID.

Verify that the FacetID is authorized for the AppID according to the algorithms in [FIDOAppIDAndFacets].

- If the FacetID of the requesting Application is not authorized, reject the operation
- 4. Filter available authenticators with the given policy and present the filtered list to User.
 If AuthenticationRequest.policy.accepted list is empty then suggest any registered authenticator to the user for authentication
- 5. Let the user select the preferred Authenticator.
- 6. Obtain TLS data if its available
- 7. Create a FinalChallengeParams structure fcp and set fcp.AppID, fcp.challenge, fcp.facetID, and fcp.channelBinding appropriately. Serialize [RFC4627] fcp using UTF8 encoding and base64url encode it.
 - FinalChallenge = base64url(serialize(utf8encode(fcp)))
- 8. For each authenticator that supports an Authenticator Interface Version AIV compatible with message version AuthenticationRequest.header.upv (see <u>Version Negotiation</u>) and user agrees to authenticate with:

- 1. Add AppID, FinalChallenge, Transactions (if present), and all other fields to the ASMRequest.
- 2. Send the ASMRequest to the ASM.

3.5.7.3 Authentication Request Processing Rules for FIDO Authenticator

See [UAFAuthnrCommands], section "Sign Command".

3.5.7.4 Authentication Response Generation Rules for FIDO UAF Client

The FIDO UAF Client must follow the steps:

- 1. Create an AuthenticationResponse message
- 2. Copy AuthenticationRequest.header into AuthenticationResponse.header
- 3. Fill out AuthenticationResponse.FinalChallengeParams with appropriate fields and then stringify it
- 4. Append the response from each authenticator into Authentication Response. assertions
- 5. Send AuthenticationResponse message to the FIDO Server

3.5.7.5 Authentication Response Processing Rules for FIDO Server

NOTE

The following processing rules assume that authenticator supports "UAFV1TLV" assertion scheme. Currently "UAFV1TLV" is the only defined and supported assertion scheme. When a new Essertion scheme is added to UAF protocol - this section will be extended with corresponding processing rules.

The FIDO Server must follow the steps:

- 1. Parse the message
 - 1. If protocol version (AuthenticationResponse.header.upv) is not supported reject the operation
 - 2. If a mandatory field in UAF message is not present or a field Desn't correspond to its type and value reject the operation
- 2. Verify that AuthenticationResponse.header.serverData, if used, passes any implementation-specific checks against its validity. Bee also section ServerData and KeyHandle.
- 3. base64url decode AuthenticationResponse.fcParams and convert into an object (fcp)
- 4. Verify each field in fcp and make sure it's valid:□
 - 1. Make sure ${\tt AppID}$ corresponds to the one stored by the FIDO Server
 - 2. Make sure FacetID is in the list of trusted FacetIDs [IDOAppIDAndFacets]
 - 3. Make sure **ChannelBinding** is as expected (see section **ChannelBinding dictionary**)
 - 4. Verify that the serverChallenge submitted by the client has been generated by the FIDO server
 - 5. Reject the response if any of the above checks fails
- 5. For each assertion a in ${\tt AuthenticationResponse.assertions}$
 - Parse TLV data from a.assertion assuming it is encoded according to the suspected assertion scheme a.assertionScheme and make sure it contains all mandatory fields (indicated in authenticator Metadata) it is supposed to Dave and has a valid syntax.
 If it doesn't continue with next assertion
 - 2. Retrieve the AAID from the assertion.

NOTE

The AAID in tag_uafv1_signed_data is contained in a.assertion.tag_uafv1_auth_assertion.tag_uafv1_signed_data.tag_aaid.

- $\ensuremath{\texttt{3. Verify that a.assertionScheme matches Metadata(AAID).assertionScheme matches$
 - If it doesn't match continue with next assertion
- 4. Make sure that the AAID indeed matches the policy of the Authentication Request
 - If it doesn't meet the policy continue with next assertion
- 5. if a.assertion contains an object of type $TAG_UAFV1_AUTH_ASSERTION$, then
 - 1. if a.assertion.TAG_UAFV1_AUTH_ASSERTION CONTAINS TAG_UAFV1_SIGNED_DATA as first element:
 - 1. Obtain Metadata(AAID).AuthenticatorVersion for this AAID and make sure that it is lower or equal to a.assertion.TAG_UAFV1_AUTH_ASSERTION.TAG_UAFV1_SIGNED_DATA.TAG_ASSERTION_INFO.AuthenticatorV
 - assertion.TAG_UAFV1_AUTH_ASSERTION.TAG_UAFV1_SIGNED_DATA.TAG_ASSERTION_INFO.AuthenticatorVersion.
 If Metadata(AAID).AuthenticatorVersion is higher (i.e. the authenticator firmware is outdated), I is recommended to assume increased authentication risk. See "StatusReport dictionary" and "Metadata TOC object Processing Rules" in [UAFMetadataService] for more details on this.
 - 2. Retrieve a.assertion.TAG_UAFV1_AUTH_ASSERTION.TAG_UAFV1_SIGNED_DATA.TAG_KEYID as KeyID
 - 3. Locate UAuth.pub public key associated with (AAID, KeyID) in the user's record.
 - If such record doesn't exist continue with next assertion
 - 4. Verify the AAID against the AAID stored in the user's record at time of Registration.
 If comparison fails continue with next assertion
 - 5. Locate authenticator specific authentication algorithms from **B**uthenticator metadata (field **B**thenticationAlgs)
 - Check the Signature Counter a.assertion.TAG_UAFV1_AUTH_ASSERTION.TAG_UAFV1_SIGNED_DATA.SignCounter and make sure it is either not supported by the authenticator (i.e. the value provided and the value stored in the user's record are both 0) or it has been incremented (compared to the value stored in the user's record)
 - If it is greater than 0, but didn't increment continue with next assertion (as this is a cloned authenticator or a cloned authenticator has been used previously).
 - 7. Hash AuthenticationResponse.FinalChallengeParams using the hashing algorithm suitable for this authenticator type. Look up the hash algorithm in authenticator Metadata, field <u>LithenticationAlgs</u>. It is the hash algorithm associated with the first entry related to a constant with prefix UAF_ALG_SIGN.□
 - FCHash = hash(AuthenticationResponse.FinalChallengeParams)

- 8. Make sure that a.assertion.TAG_UAFV1_AUTH_ASSERTION.TAG_UAFV1_SIGNED_DATA.TAG_FINAL_CHALLENGE == FCHash
 If comparison fails continue with next assertion
- 9. If a.assertion.TAG_UAFV1_AUTH_ASSERTION.TAG_UAFV1_SIGNED_DATA.TAG_ASSERTION_INFO.authenticationMode == 2

NOTE

The transaction hash included in this AuthenticationResponse must match the transaction content specified in the related AuthenticationRequest. As FIDO doesn't mandate any specific FIDO Server API, the transaction content could be cached by any relying party software component, e.g. the FIDO Server or the relying party Web Application.

- Make sure there is a transaction cached on Relying Party side.
 If not continue with next assertion
- Go over all cached forms of the transaction content (potentially multiple cached PNGs for the same transaction) and calculate their hashes using hashing algorithm suitable for this authenticator (same hash algorithm as used for FinalChallenge).

• For each cachedTransaction add hash(cachedTransaction) into cachedTransactionHashList

- 3. Make sure that a.TransactionHash is in cachedTransactionHashList
- 10. Use UAuth.pub key and appropriate authentication algorithm to verify

a.assertion.TAG UAFV1 AUTH ASSERTION.TAG SIGNATUR

1. If signature verification fails - continue with next assertion

If it's not in the list – continue with next assertion

- 2. Update <u>signCounter</u> in user's record with
 - a.assertion.TAG_UAFV1_AUTH_ASSERTION.TAG_UAFV1_SIGNED_DATA.SignCounter
- 2. if a.assertion.TAG_UAFV1_AUTH_ASSERTION contains a different object than TAG_UAFV1_SIGNED_DATA as first element, then follow the rules specific to that object.
- 6. if a.assertion doesn't contain an object of type TAG_UAFV1_AUTH_ASSERTION, then skip this assertion (as in this UAF v1 only TAG_UAFV1_AUTH_ASSERTION is defined).
- 7. Treat this assertion a as positively verified.
- 6. Process all positively verified authentication assertions

3.6 Deregistration Operation

This operation allows FIDO Server to ask the FIDO Authenticator to delete keys related to the particular relying party.

NOTE

The Along with other cases FIDO Server should also trigger this operation when the user removes his account at the relying party.

3.6.1 Deregistration Request Message

The FIDO UAF Deregistration request message is represented as an array of dictionaries. Each dictionary contains a deregistration request for a specific protocol version. The array bust not contain two dictionaries of the same protocol version. For version "1.0" the request is defined as DeregistrationRequest dictionary.

```
EXAMPLE 11: UAF Deregistration Request

[{
    "header": {
    "op": "Dereg",
    "upv": {
        "mijor": 1,
        "minor": 0
        },
    "appID": "https://uaf-test-1.noknoktest.com:8443/SampleApp/uaf/facets"
        },
        "authenticators": [
        {
            "aaid": "ABCD#ABCD",
            "keyID": "ZMCPn92yHvlIp-iCiBb6i4ADq6Z0v569KFQCvYSJfNg"
        }
      ]
        ]
    }]
```

NOTE

There is no deregistration response object.

3.6.2 DeregisterAuthenticator dictionary

```
WebIDL
dictionary DeregisterAuthenticator {
    required AAID aaid;
    required KeyID keyID;
};
```

3.6.2.1 Dictionary DeregisterAuthenticator Members

aaid of type required AAID AAID of the authenticator to deregister.

keyID of type required KeyID

The unique KeyID related to UAuth.priv. KeyID is assumed to be unique within the scope of an AAID only.

3.6.3 DeregistrationRequest dictionary

```
WebIDL
dictionary DeregistrationRequest {
    required OperationHeader
    required DeregisterAuthenticator[]
};
```

3.6.3.1 Dictionary **DeregistrationRequest** Members

header of type required OperationHeader Header.op must be "Dereg".

authenticators of type array of required DeregisterAuthenticator List of authenticators to be deregistered.

3.6.4 Deregistration Processing Rules

3.6.4.1 Deregistration Request Generation Rules for FIDO Server

The FIDO Server must follow the steps:

- 1. Create a deregistration request message m with major version of m.header.upv set to 1 and minor version set to 0
- 2. For each authenticator to be deregistered
 - 1. Create DeregisterAuthenticator object o for authenticator to be deregistered
 - 2. Set o.aaid and o.keyID appropriately
 - 3. Append o the m.authenticators
 - 4. delete related entry in FIDO Server's account database
- 3. Send message to FIDO UAF Client

3.6.4.2 Deregistration Request Processing Rules for FIDO UAF Client

The FIDO UAF Client must follow the steps:

- 1. Choose the message with major version 1 and minor version 0
- 2. Parse the message
 - If a mandatory field in DeregistrationRequest message is not present or a field doesn't correspond to its type and value reject the operation
- 3. For each authenticator compatible with the message version DeregistrationRequest.header.upv and has an AAID equal to one of the provideded AAIDs:
 - 1. Create appropriate ASMRequest for Deregister function and send it to the Authenticator

3.6.4.3 Deregistration Request Processing Rules for FIDO Authenticator

See [UAFASM] section "Deregister request".

4. Considerations

This section is non-normative.

4.1 Protocol Core Design Considerations

This section describes the important design elements used in the protocol.

4.1.1 Authenticator Metadata

It is assumed that FIDO Server has access to a list of all supported authenticators and their corresponding Metadata. authenticator metadata [UAFAuthnrMetadata] contains information such as:

- Supported Registration and Authentication Schemes
- Authentication Factor, Installation type, supported content-types and other supplementary information, etc.

In order to make a decision about which authenticators are appropriate for a specific transaction, FIDO Server looks up the list of authenticator metadata by AAID and retrieves the required information from it.

NORMATIVE

Each entry in the authenticator metadata repository must be identified with a unique authenticator Attestation ID (AAID).D

4.1.2 Authenticator Attestation

Authenticator Attestation is the process of validating authenticator model identity during registration. It allows Relying Parties to cryptographically verify that the authenticator reported by FIDO UAF Client is really what it claims to be.

Using authenticator Attestation, a relying party "example-rp.com" will be able to verify that the authenticator model of the "example-Authenticator", reported with AAID "1234#5678", is not malware running on the FIDO User Device but is really a authenticator of model "1234#5678".

NORMATIVE

FIDO Authenticators should support "Basic Attestation" described below. New Attestation mechanisms may be added to the protocol over time.

NORMATIVE

FIDO Authenticators not providing sufficient protection for **E**ttestation keys (non-attested authenticators) **must** use the UAuth.priv key in order to formally generate the same KeyRegistrationData object as attested authenticators. This behavior **must** be properly declared in the Authenticator Metadata.

4.1.2.1 Basic Attestation

NORMATIVE

There are two different flavors of Basic Attestation:

Full Basic Attestation

Based on an attestation private key shared among a class of authenticators (e.g. same model).

Surrogate Basic Attestation

Just syntactically a Basic Attestation. The attestation object self-signed, i.e. it is signed using the UAuth.priv key, i.e. the key corresponding to the UAuth.pub key included in the attestation object. As a consequence it **does not** provide a cryptographic proof of the security characteristics. But it is the best thing we can do if the authenticator is not able to have an attestation private key.

4.1.2.1.1 Full Basic Attestation

NOTE

FIDO Servers must have access to a trust anchor for verifying attestation public keys (i.e. Attestation Certificate trust **B**ore) in order to follow the assumptions made in [FIDOSecRef]. Authenticators must provide its attestation signature during the registration process for the same reason. The attestation trust anchor is shared with FIDO Servers out of band (as part of the Metadata). This sharing process should be done according to [UAFMetadataService].

NOTE

The protection measures of the Authenticator's attestation private key depend on the specific authenticator model's Inplementation.

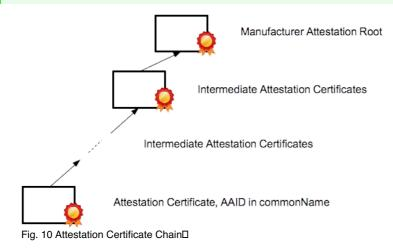
NOTE

The FIDO Server must load the appropriate Authenticator Attestation Root Certificate from its trust store based on the MAID provided in KeyRegistrationData object.

In this Full Basic Attestation model, a large number of authenticators must share the same Attestation certificate and 🛚 ttestation Private Key in order to provide non-linkability (see <u>Protocol Core Design Considerations</u>). Authenticators can only be identified on a production batch 🗗 vel or an AAID level by their Attestation Certificate, and 🖻 ot individually. A large number of authenticators sharing the same Attestation Certificate provides better privacy, but also makes the related private key a more attractive attack target.

NOTE

A given set of authenticators sharing the same manufacturer and essential characteristics must not be issued a new Attestation Key before at least 100,000 devices are issued the previous shared key.



4.1.2.1.2 Surrogate Basic Attestation

NORMATIVE

In this attestation method, the UAuth.priv key must be used to sign the Registration Data object. This behavior must be properly declared in the Authenticator Metadata.

NOTE

FIDO Authenticators not providing sufficient protection for Attestation keys (non-attested authenticators) must use this attestation method.

4.1.3 Error Handling

NOTE

FIDO Servers must inform the calling Relying Party Web Application Server (see FIDO Interoperability Overview) about any error conditions encountered when generating or processing UAF messages through their proprietary API.

NORMATIVE

FIDO Authenticators must inform the FIDO UAF Client (see FIDO Interoperability Overview) about any error conditions encountered when processing commands through the Authenticator Specific Module (ASM). See [DAFASM] and [UAFAuthnrCommands] for details.

4.1.4 Assertion Schemes

UAF Protocol is designed to be compatible with a variety of existing authenticators (TPMs, Fingerprint Sensors, Secure Elements, etc.) and also future authenticators designed for FIDO. Therefore extensibility is a core capability designed into the protocol.

It is considered that there are two particular aspects that need careful extensibility. These are:

- Cryptographic key provisioning (KeyRegistrationData)
- · Cryptographic authentication and signature (SignedData)

The combination of KeyRegistrationData and SignedData schemes is called an Assertion Scheme.

The UAF protocol allows plugging in new Assertion Schemes. See also UAF Supported Assertion Schemes.

The Registration Assertion defines how and in which format a Dryptographic key is exchanged between the authenticator and the FIDO Server.

The Authentication Assertion defines how and in which format the authenticator generates a cryptographic signature.

The generally-supported Assertion Schemes are defined in [UAFRegistry].

4.1.5 Username in Authenticator

FIDO UAF supports authenticators acting as first authentication factor (i.e. replacing username and password). In this case the authenticator stores the username (uniquely identifying an account at the specific relying party) internally. See [UAFAuthnrCommands], section "Sign Command" for details.

4.1.6 TLS Protected Communication

NOTE

In order to protect the data communication between FIDO UAF Client and FIDO Server a protected TLS channel must be used by FIDO UAF Client (or User Agent) and the Relying Party for all protocol elements.

- 1. The server endpoint of the TLS connection must be at the Relying Party
- 2. The client endpoint of the TLS connection must be either the FIDO UAF Client or the User Agent / App
- TLS Client and Server should use TLS v1.2 or newer and should only use TLS v1.1 if TLS v1.2 or higher are not available. The "anon" and "null" TLS crypto suites are not allowed and must be rejected; insecure crypto-algorithms in TLS (e.g. MD5, RC4, SHA1) should be avoided [[SP 800-131A]].

We recommend, that the

- 1. TLS Client verifies and validates the server Dertificate chain according to [BFC5280], section 6 "Certificate Path Validation". The certificate revocation status should be checked (e.g. using OCSP [RFC2560] or CRL based validation [RFC5280]) and the TLS server identity should be checked as well [RFC6125].
- TLS Client's trusted certificate root store B properly maintained and at least requires the CAs included in the root store to annually pass Web Trust or ETSI (ETSI TS 101 456, or ETSI TS 102 042) audits for SSL CAs.

See [TR-03116-4] and [SHEFFER-TLS] for more recommendations on how to use TLS.

4.2 Implementation Considerations

4.2.1 Server Challenge and Random Numbers

NOTE

A serverchallenge needs appropriate random sources in order to be effective (see [RFC4086] for more details). The (pseudo-)random numbers used for generating the Server Challenge should successfully pass the randomness test specified in [Doron99] and they should follow the guideline given in [SP800-90b].

4.3 Security Considerations

There is no "one size fits all" authentication method. The FIDO **G**oal is to decouple the user verification method from the **a**uthentication protocol and the authentication server, and to support a broad range of user verification methods and a broad **a** ange of assurance levels. FIDO authenticators should be able to leverage capabilities of existing computing hardware, e.g. mobile devices or smart cards.

The overall assurance level of electronic user authentications highly depends (a) on the security and integrity of the user's equipment involved and (b) on the authentication method being used to authenticate the user.

When using FIDO, users should have the freedom to use any available equipment and a variety of authentication methods. The relying party needs reliable information about the security relevant parts of the equipment and the authentication method itself in order to determine whether the overall risk of an electronic authentication is acceptable in a particular business context. The FIDO Metadata[UAFMetadataService] is intended to provide such information.

It is important for the UAF protocol to provide this kind of reliable information about the security relevant parts of the equipment and the authentication method itself to the FIDO server.

The overall security is determined by the weakest link. In order to support scalable security in FIDO, the underlying UAF protocol needs to provide a very high conceptual security level, so that the protocol isn't the weakest link.

Relying Parties define Acceptable Assurance Levels. The FIDO Alliance envisions a broad range of FIDO UAF Clients, FIDO Authenticators and FIDO Servers to be offered by various vendors. Relying parties should be able to select a FIDO Server providing the appropriate level of security. They should also be in a position to accept FIDO Authenticators meeting the security needs of the given business context, to compensate assurance level deficits by adding appropriate implicit authentication Breasures, and to reject authenticators not meeting their requirements. FIDO does not mandate a very high assurance level for FIDO Authenticators, instead it provides the basis for authenticator and user verification method competition.

Authentication vs. Transaction Confirmation. Existing Cloud services are typically based on authentication. The user launches an application (i.e. User Agent) assumed to be trusted and authenticates to the Cloud service in order to establish an authenticated communication channel between the application and the Cloud service. After this authentication, the application can perform any actions to the Cloud service using the authenticated channel. The service provider will attribute all those actions to the user. Essentially the user authenticates all actions performed by the application in advance until the service connection or authentication times out. This is a very convenient way as the user doesn't get distracted by manual actions required for the authentication. It is suitable for actions with low risk consequences.

However, in some situations it is important for the relying party to know that a user really has seen and accepted a particular content before he authenticates it. This method is typically being used when non-repudiation is required. The resulting requirement for this scenario is called What You See Is What You Sign (WYSIWYS).

UAF supports both methods; they are called "Authentication" and "Transaction Confirmation". The technical difference is, that with Authentication the user confirms a random challenge, where in the case of Transaction Confirmation the user also confirms in human readable content, i.e. the contract. From a security point, in the case of authentication the application needs to be trusted as it performs any action once the authenticated communication channel has been established. In the case of Transaction Confirmation only the transaction confirmation implementing WYSIWYS needs to be trusted, not the entire application.

Distinct Attestable Security Components. For the relying party in order to determine the risk associated with an authentication, it is important to know details about some components of the user's environment. Web Browsers typically send a "User Agent" string to the web server. Unfortunately any application could send any string as "User Agent" to the relying party. So this method doesn't provide strong security. FIDO UAF is based on a concept of cryptographic attestation. With this concept, the component to be attested owns a cryptographic secret and authenticates its identity with this cryptographic secret. In FIDO UAF the cryptographic secret is called "Authenticator Attestation Key". The relying party gets access to reference data required for verifying the attestation.

In order to enable the relying party to appropriately determine the risk associated with an authentication, all components performing significant security functions need to be attestable.

In FIDO UAF significant security functions are implemented in the **IFIDO** Authenticators". Security functions are:

- 1. Protecting the attestation key.
- 2. Generating and protecting the Authentication key(s), typically one per relying party and user account on relying party.
- 3. Verifying the user.
- 4. Providing the WYSIWYS capability ("Transaction Confirmation Display" component).

Some FIDO Authenticators might implement these functions in software running on the FIDO User Device, others might implement these functions in "hardware", i.e. software running on a hardware segregated from the FIDO User Device. Some FIDO Authenticators might even be formally evaluated and accredited to some national or international scheme. Each FIDO Authenticator model has an attestation ID (AAID), uniquely identifying the related security characteristics. Relying parties get access to these security properties of the FIDO Authenticators and the reference data required for verifying the attestation.

Resilience to leaks from other verifiers. Done of the important issues with existing authentication solutions is a weak server side implementation, affecting the security of authentication of typical users to other relying parties. It is the goal of the FIDO UAF protocol to decouple the security of different relying parties.

Decoupling User Verification Method from Authentication Protocol. In order to decouple the user verification method from the Buthentication protocol, FIDO UAF is based on an extensible set of cryptographic authentication algorithms. The cryptographic secret will be unlocked after user verification by the Buthenticator. This secret is then used for the authenticator-to-relying party authentication. The set of cryptographic algorithms is chosen according to the capabilities of existing cryptographic hardware and computing devices. It can be extended in order to support new cryptographic hardware.

Privacy Protection. Different regions in the world have different privacy regulations. The FIDO UAF protocol should be acceptable in all regions and hence must support the highest level of data protection. As a consequence, FIDO UAF doesn't require transmission of biometric data to the relying party nor does it require the storage of biometric reference data [ISOBiometrics] at the relying party. Additionally, cryptographic secrets used for different relying parties shall not allow the parties to link actions to the same user entity. UAF supports this concept, known as non-linkability. Consequently, the UAF protocol doesn't require a trusted third party to be involved in every transaction.

Relying parties can interactively discover the AAIDs of all enabled FIDO Authenticators on the FIDO User Device using the Discovery interface [UAFAppAPIAndTransport]. The combination of AAIDs adds to the entropy provided by the client to relying parties. Based on such information, relying parties can fingerprint clients on the internet (see Browser Uniqueness at aff.org and https://wiki.mozilla.org/Fingerprinting). In order to minimize the entropy added by FIDO, the user can enable/disable individual authenticators – even when they are embedded in the device (see [UAFAppAPIAndTransport], section "privacy considerations").

4.3.1 FIDO Authenticator Security

See [UAFAuthnrCommands].

4.3.2 Cryptographic Algorithms

In order to keep key sizes small and to make private key operations fast enough for small devices, it is suggested that implementers prefer ECDSA [ECDSA-ANSI] in combination with SHA-256 / SHA-512 hash algorithms. However, the RSA algorithm is also supported. See [UAFRegistry] "Authentication Algorithms and Key Formats" for a list of generally supported cryptographic algorithms.

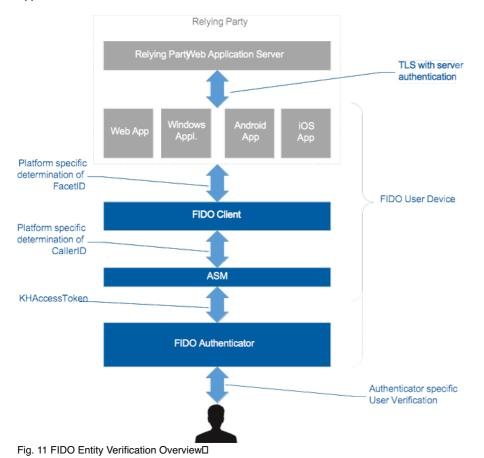
One characteristic of ECDSA is that it needs to produce, for each signature generation, a fresh random value. For effective security, this value

must be chosen randomly and uniformly from a set of modular integers, using a cryptographically secure process. Even slight biases in that process may be turned into attacks on the signature schemes.

NOTE

If such random values cannot be provided under all possible environmental conditions, then a deterministic version of ECDSA should be used (see [RFC6979]).

4.3.3 Application Isolation



There are two concepts implemented in FIDO UAF to prevent malicious applications from misusing AppID specific keys registered with BIDO Authenticators. First concept is called "FacetID Assertion" and second is based on the "KHAccessToken". For information on the FacetID concept see [FIDOAppIDAndFacets].

4.3.3.1 Isolation using KHAccessToken

Authenticators might be implemented in dedicated hardware and hence might not be able to verify the calling software entity (i.e. the ASM).

The KHAccessToken allows restricting access to the keys generated by the FIDO Authenticator to the intended ASM. It is based on a Trust On First Use (TOFU) concept.

FIDO Authenticators are capable of binding UAuth.Key with a key provided by the caller (i.e. the ASM). This key is called KHAccessToken.

This technique allows making sure that registered keys are only accessible by the caller that originally registered them. A malicious App on a mobile platform won't be able to access keys by bypassing the related ASM (assuming that this ASM originally registered these keys).

The KHAccessToken is typically specific to the AppID, PersonaID, @SMToken and the CallerID. See [UAFASM] for more details.

NOTE

On some platforms, the ASM additionally might need special permissions in order to communicate with the FIDO Authenticator. Some platforms do not provide means to reliably enforce access control among applications.

4.3.4 TLS Binding

Various channel binding methods have been proposed (e.g. [RFC5929] and [ChannelID]).

UAF relies on TLS server authentication for binding authentication keys to AppIDs. There are threats:

- 1. Attackers might fraudulently get a TLS server certificate for the same AppID as the relying party and they might be able to manipulate the DNS system.
- 2. Attackers might be able to steal the relying party's TLS server private key and certificate and they might be able to manipulate the DNS system.

And there are functionality requirements:

1. UAF transactions might span across multiple TLS sessions. As a consequence, "tls-unique" defined in [RFC5929] might be difficult to

implement.

- 2. Data centers might use SSL concentrators.
- 3. Data centers might implement load-balancing for TLS endpoints using different TLS certificates. As a consequence, Is-server-end-point defined in [RFC5929], i.e. the hash of the TLS server certificate might be inappropriate.
- 4. Unfortunately, hashing of the TLS server certificate (as in ⊡ls-server-end-point") also limits the usefulness of the channel binding in a particular, but quite common circumstance. If the client is operated behind a trusted (to that client) proxy that acts as a TLS man-in-the-middle, your client will see a different certificate than the one the server is using. ⊡his is actually quite common on corporate or military networks with a high security posture that want to inspect all incoming and outgoing traffic. If the FIDO Server just gets a hash ☑alue, there's no way to distinguish this from an attack. If sending the entire certificate is acceptable from a performance ☑erspective, the server can examine it and determine if it is a certificate for a valid name from a non-standard issuer (likely ☑dministratively trusted) or a certificate for a□ different name (which almost certainly indicates a forwarding attack).

See ChannelBinding dictionary for more details.

4.3.5 Session Management

FIDO does not define any specific session management methods. However, several FIDO functions rely on a robust session management being implemented by the relying party's web application:

FIDO Registration

A web application might trigger FIDO Registration after authenticating an existing user via legacy credentials. So the session is used to maintain the authentication state until the FIDO Registration is completed. FIDO Authentication

After success FIDO Authentication, the session is used to maintain the authentication state during the operations performed by the user agent or mobile app.

Best practices should be followed to implement robust session management (e.g. [OWASP2013]).

4.3.6 Personas

FIDO supports unlinkability [AnonTerminology] of accounts at different relying parties by using relying party specific keys.

Sometimes users have multiple accounts at a particular relying party and even want to maintain unlinkability between these accounts.

Today, this is difficult and requires certain measures to be Strictly applied.

FIDO does not want to add more complexity to maintaining unlinkability between accounts at a relying party.

In the case of roaming authenticators, it is recommended to use different authenticators for the various personas (e.g. "business", "personal"). This is possible as roaming authenticators typically are small and not excessively expensive.

In the case of bound authenticators, this is different. FIDO recommends the "Persona" concept for this situation.

All relevant data in an authenticator are related to one Persona (e.g. "business" or "personal"). Some administrative interface (not standardized by FIDO) of the authenticator may allow maintaining and switching Personas.

NORMATIVE

The authenticator must only "know" / "recognize" data (e.g. authentication keys, usernames, KeyIDs, ...) related to the Persona being active at that time.

With this concept, the User can switch to the "Personal" Persona and register new accounts. After switching back to "Business" Persona, these accounts will not be recognized by the authenticator (until the User switches back to "Personal" Persona again).

In order to support the persona feature, the FIDO Authenticator-specific Module API [UAFASM] supports the use of a 'PersonalD' to identify the persona in use by the authenticator. How Personas are managed or communicated with the user is out of scope for FIDO.

4.3.7 ServerData and KeyHandle

Data contained in the field serverData (see <u>Deration Header dictionary</u>) of UAF requests is sent to the FIDO UAF Client and will be echoed back to the FIDO Server as part of the related UAF response message.

NOTE

The FIDO Server should not assume any kind of implicit integrity protection of such data nor any implicit session binding. The FIDO Server must explicitly bind the serverData to an active session.

NOTE

In some situations, it is desirable to protect sensitive data such that it can be stored in arbitrary places (e.g. in serverData or in the KeyHandle). In such situations, the confidentiality and integrity of such sensitive data must be **p**rotected. This can be achieved by using a suitable encryption algorithm, e.g. AES with a suitable cipher mode, e.g. CBC or CTR [CTRMode]. This cipher mode needs to be used correctly. For CBC, for example, a fresh random IV for each encryption is required. The data might have to be padded first in order to **b**bain an integral number of blocks in length. The integrity protection can be achieved by adding a MAC or a digital signature on the ciphertext, using a different key than for the encryption, e.g. using HMAC [FIPS198-1]. Alternatively, an authenticated encryption scheme such as AES-GCM [SP800-38D] or AES-CCM [SP800-38C] could be used. Such a scheme provides both integrity and confidentiality in a **S**ingle algorithm and using a single key.

NOTE

When protecting serverData, the MAC or digital signature computation should include some data that binds the data to its associated message, for example by re-including the challenge value in the authenticated serverData.

4.3.8 Authenticator Information retrieved through UAF Application API vs. Metadata

Several authenticator properties (e.g. UserVerificationMethods, MeyProtection, TransactionConfirmationDisplay, ...) are available in the Enetadata

[UAFAuthnrMetadata] and through the FIDO UAF Application API. The properties included in the metadata are authoritative and are provided by a trusted source. When in doubt, decisions should be based on the properties retrieved from the Metadata as opposed to the data retrieved through the FIDO UAF Application API.

However, the properties retrieved through the FIDO UAF Application API provide a good "hint" what to expect from the Authenticator. Such "hints" are well suited to drive and optimize the user experience.

4.3.9 Policy Verification□

FIDO UAF Response messages do not include all parameters received in the related FIDO UAF request message into the to-be-signed object. As a consequence, any MITM could modify such entries.

FIDO Server will detect such changes if the modified value is Inacceptable.

For example, a MITM could replace a generic policy by a policy specifying only the weakest possible FIDO Authenticator. Such a change will be detected by FIDO Server if the weakest possible FIDO Authenticator does not match the initial policy (see <u>Registration Response Processing Rules</u>).

4.3.10 Replay Attack Protection

The FIDO UAF protocol specifies two different methods for Eleplay-attack protection:

- 1. Secure transport protocol (TLS)
- 2. Server Challenge

The TLS protocol by itself protects against replay-attacks when implemented correctly [TLS].

Additionally, each protocol message contains some random bytes in the <u>serverChallenge</u> field. The FIDO server should only **E**ccept incoming FIDO UAF messages which contain a valid <u>serverChallenge</u> value. This is done by verifying that the <u>serverChallenge</u> value, sent by the client, was previously generated by the FIDO server. See <u>FinalChallengeParams</u>.

It should also be noted that under some (albeit unlikely) circumstances, random numbers generated by the FIDO server may not be unique, and in such cases, the same <u>ServerChallenge</u> may be presented more than once, making a replay attack harder to detect.

4.3.11 Protection against Cloned Authenticators

FIDO UAF relies on the UAuth.Key to be protected and managed by an authenticator with the security characteristics specified for the model (identified by the AAID). The security is better when only a single authenticator with that specific UAuth.Key instance exists. Consequently FIDO UAF specifies some protection measures against cloning of authenticators.

Firstly, if the UAuth private keys are protected by appropriate measures then cloning should be hard as such keys cannot be extracted easily.

Secondly, UAF specifies a Signature Counter (see <u>Authentication Response Processing Rules</u> and [UAFAuthnrCommands]). This counter is increased by every signature operation. If a cloned authenticator is used, then the subsequent use of the original authenticator would include a signature counter lower to or equal to the previous (malicious) operation. Such an incident can be detected by the FIDO Server.

4.3.12 Anti-Fraud Signals

There is the potential that some attacker misuses a FIDO Authenticator for committing fraud, more specifically they would:

- 1. Register the authenticator to some relying party for one account
- 2. Commit fraud
- 3. Deregister the Authenticator
- 4. Register the authenticator to some relying party for another account
- 5. Commit fraud
- 6. Deregister the Authenticator
- 7. and so on ...

NOTE

Authenticators might support a Registration Counter (RegCounter). The RegCounter will be incremented on each registration and hence might become exceedingly high in such fraud scenarios. See [UAFAuthnrCommands] for more details.

4.4 Interoperability Considerations

FIDO supports Web Applications, Mobile Applications and Native PC Applications. Such applications are referred to as FIDO enabled applications.

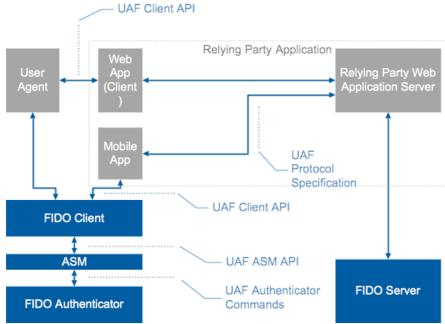


Fig. 12 FIDO Interoperability Overview

Web applications typically consist of the web application server and the related Web App. The Web App code (e.g. HTML and JavaScript) is rendered and executed on the client side by the User Agent. The Web App code talks to the User Agent via a set of JavaScript APIs, e.g. HTML DOM. The FIDO DOM API is defined in [DAFAppAPIAndTransport]. The protocol between the Web App and the Relying Party Web Application Server is typically proprietary.

Mobile Apps play the role of the User Agent and the Web App (Client). The protocol between the Mobile App and the Relying Party Web Application Server is typically proprietary.

Native PC Applications play the role of the User Agent, the Web App (Client). Those applications are typically expected to be independent from any particular Relying Party Web Application Server.

It is recommended for FIDO enabled applications to use the FIDO messages according to the format specified in this document.

It is recommended for FIDO enabled application to use the UAF HTTP Binding defined in [DAFAppAPIAndTransport].

NOTE

The KeyRegistrationData and SignedData objects [UAFAuthnrCommands] are generated and signed by the FIDO Authenticators and have to be verified by the FIDO Server. Derification will fail if the values are modified during Dansport.

The ASM API [UAFASM] specifies the standardized API to access Buthenticator Specific Modules (ASMs) on Desktop PCs and MobileD Devices.

The document [UAFAuthnrCommands] does not specify a particular protocol or API. Instead it lists the minimum data set and a specific message format which needs to be transferred to and from the FIDO Authenticator.

5. UAF Supported Assertion Schemes

This section is normative.

5.1 Assertion Scheme "UAFV1TLV"

This Assertion Scheme allows the authenticator and the FIDO Server to exchange an asymmetric authentication key generated by the Authenticator.

This assertion scheme is using Tag Length Value (TLV) compact encoding to encode registration and authentication assertions generated by authenticators. This is the default assertion scheme for UAF protocol.

TAGs and Algorithms are defined in [DAFRegistry].

The authenticator must use a dedicated key pair (UAuth.pub/UAuth.priv) suitable for the authentication algorithm specified in the Interadata statement [UAFAuthnrMetadata] for each relying party. This key pair should be generated as part of the registration operation.

Conforming FIDO Servers must support all authentication algorithms and key formats listed in document [UAFRegistry].

Conforming authenticators must support at least one Authentication Algorithm and one Key Format listed in [UAFRegistry].

5.1.1 KeyRegistrationData

See [UAFAuthnrCommands], section "TAG_UAFV1_KRD".

5.1.2 SignedData

See [UAFAuthnrCommands], section "TAG_UAFV1_SIGNED_DATA".

6. Definitions□

See [FIDOGlossary].

7. Table of Figures

- Fig. 1 The UAF Architecture
- Fig. 2 UAF Registration Message Flow
- Fig. 3 Authentication Message Flow
- Fig. 4 Transaction Confirmation Message Flow□
- Fig. 5 Deregistration Message Flow
- Fig. 6 UAF Registration Sequence Diagram
- Fig. 7 UAF Registration Cryptographic Data Flow
- Fig. 8 UAF Authentication Sequence Diagram
- Fig. 9 UAF Authentication Cryptographic Data Flow
- Fig. 10 Attestation Certificate Chain□
- Fig. 11 FIDO Entity Verification Overview□
- Fig. 12 FIDO Interoperability Overview

A. References

A.1 Normative references

[ABNF]

D. Crocker, Ed.; P. Overell. Augmented BNF for Syntax Specifications: ABNE January 2008. Internet Standard. URL: https://tools.ietf.org/html/rfc5234

[ChannelID]

D. Balfanz Transport Layer Security (TLS) Channel IDs (Work In Progress) URL: http://tools.ietf.org/html/draft-balfanz-tls-channelid [Coron99]

J. Coron and D. Naccache An accurate evaluation of Maurer's universal test LNCS 1556, February 1999, URL:

http://www.jscoron.fr/publications/universal.pdf [FIDOAppIDAndFacets] D. Balfanz, B. Hill, R. Lindemann, D. Baghdasaryan, *FIDO AppID and Facets v1.0*. FIDO Alliance Proposed Standard. URLs: PDF: fido-appid-and-facets-v1.0-ps-20141208.html PDF: fido-appid-and-facets-v1.0-ps-20141208.pdf

[FIDOGlossary]

R. Lindemann, D. Baghdasaryan, B. Hill, J. Hodges, *FIDO Technical Glossary*. FIDO Alliance Proposed Standard. URLs: HTML: <u>fido-glossary-v1.0-ps-20141208.html</u>D PDF: fido-glossary-v1.0-ps-20141208.pdf

[FIPS180-4]

FIPS PUB 180-4: Secure Hash Standard (SHS). National Institute of Standards and Technology, March 2012, URL: http://csrc.nist.gov/publications/fips/fips180-4/fips-180-4.pdf

[JWA]

M. Jones JSON Web Algorithms (JWA). Internet-Draft (Work in progress.) URL: http://tools.ietf.org/html/draft-ietf-jose-json-web-algorithms

[JWK] Mike Jones. JSON Web Key (JWK). 28 May 2013. Internet Draft. URL:<u>http://tools.ietf.org/html/draft-ietf-jose-json-web-key-11</u>

R. Rivest, The MD5 Message-Digest Algorithm (RFC 1321), IETF, April 1992, URL: http://www.ietf.org/rfc/rfc1321.txt

[RFC2119] S. Bradner. Key words for use in RFCs to Indicate Requirement Levels March 1997. Best Current Practice. URL: https://tools.ietf.org/html/rfc2119

[RFC3629]

F. Yergeau. UTF-8, a transformation format of ISO 10646 November 2003. Internet Standard. URL: https://tools.ietf.org/html/rfc3629 [RFC4086]

D. Eastlake 3rd, J. Schiller, S. Crocker <u>Randomness Requirements for Security (RFC 4086)</u>, IETF, June 2005, URL:

http://www.ietf.org/rfc/rfc4086.txt [RFC4627]

D. Crockford. The application/json Media Type for JavaScript Object Notation (JSON). July 2006. Informational. URL: https://tools.ietf.org/html/rfc4627

[RFC4648]

S. Josefsson, The Base16, Base32, and Base64 Data Encodings (RFC 4648), IETF, October 2006, URL: http://www.ietf.org/rfc/rfc4648.txt [RFC5056]

N. Williams, On the Use of Channel Bindings to Secure Channels (RFC 5056) IETF, November 2007, URL: http://www.ietf.org/rfc/rfc5056.txt [RFC5280]

D. Cooper, S. Santesson, s. Farrell, S.Boeyen, R. Housley, W. Polk; Internet X.509 Public Key Infrastructure Certificate and Certificate Revocation List (CRL) Profile [IETF, May 2008, URL: http://www.ietf.org/rfc/rfc5280.txt [RFC5929]

J. Altman, N. Williams, L. Zhu, Channel Bindings for TLS (RFC 5929), IETF, July 2010, URL: http://www.ietf.org/rfc/rfc5929.txt [RFC6234]

D. Eastlake 3rd, T. Hansen, US Secure Hash Algorithms (SHA and SHA-based HMAC and HKDF) (RFC 6234), IETF, May 2011, URL: http://www.ietf.org/rfc/rfc6234.txt

[RFC6979]

T. Pornin, Deterministic Usage of the Digital Signature Algorithm (DSA) and Elliptic Curve Digital Signature Algorithm (ECDSA) (RFC6979) IETF, August 2013, URL: http://www.ietf.org/rfc/rfc6979.txt

[SP800-90b]

Elaine Baker and John Kelsey, NIST Special Publication 800-90b: Recommendation for the Entropy Sources Used for Random Bit Generation. National Institute of Standards and Technology, August 2012, URL: http://csrc.nist.gov/publications/drafts/800-90/draft-sp800-90b.pdf

[UAFASM]

D. Baghdasaryan, J. Kemp, R. Lindemann, B. Hill, R. Sasson, FIDO UAF Authenticator-Specific Module APIDFIDO Alliance Proposed Standard. URLs:

HTML: fido-uaf-asm-api-v1.0-ps-20141208.html

PDF: fido-uaf-asm-api-v1.0-ps-20141208.pdf

[UAFAppAPIAndTransport]

B. Hill, D. Baghdasaryan, B. Blanke, FIDO UAF Application API and Transport Binding Specification EFIDO Alliance Proposed Standard. URLs:

HTML: fido-uaf-client-api-transport-v1.0-ps-20141208.html

PDF: fido-uaf-client-api-transport-v1.0-ps-20141208.pdf
[UAFAuthnrCommands]

D. Baghdasaryan, J. Kemp, R. Lindemann, R. Sasson, B. Hill, FIDO UAF Authenticator Commands v1.0. FIDO Alliance Proposed Standard. URLs

HTML: fido-uaf-authnr-cmds-v1.0-ps-20141208.html PDF: fido-uaf-authnr-cmds-v1.0-ps-20141208.pdf

B. Hill, D. Baghdasaryan, J. Kemp, FIDO UAF Authenticator Metadata Statements v1.0. FIDO Alliance Proposed Standard. URLs: HTML: fido-uaf-authnr-metadata-v1.0-ps-20141208.html

PDF: fido-uaf-authnr-metadata-v1.0-ps-20141208.pdf

[UAFRegistry]

R. Lindemann, D. Baghdasaryan, B. Hill, FIDO UAF Registry of Predefined Values FIDO Alliance Proposed Standard. URLs: HTML: fido-uaf-reg-v1.0-ps-20141208.htmlD

PDF: fido-uaf-reg-v1.0-ps-20141208.pdf

[WebIDL-ED]

Cameron McCormack, Web IDL, W3C. Editor's Draft 13 November 2014. URL: http://heycam.github.io/webidl/

A.2 Informative references

[AnonTerminology]

"Anonymity, Unlinkability, Unobservability, Pseudonymity, and Identity Management - A Consolidated Proposal for Terminology", Version 0.34. A. Pfitzmann and M. Hansen, August 2010. URL: http://dud.inf.tu-dresden.de/literatur/Anon_Terminology_v0.34.pdf [CTRMode]

H. Lipmea, P. Rogaway, D. Wagner, Comments to NIST concerning AES Modes of Operation: CTR-Mode Encryption National Institute of Standards and Technology, accessed March 11, 2014, URL: <u>http://csrc.nist.gov/groups/ST/toolkit/BCM/documents/proposedmodes/ctr/ctr-</u>

spec.pdf [ECDSA-ANSI]

Public Key Cryptography for the Financial Services Industry: The Elliptic Curve Digital Signature Algorithm (ECDSA), ANSI X9.62-2005 American National Standards Institute, November 2005, URL: <u>http://webstore.ansi.org/RecordDetail.aspx?sku=ANSI+X9.62%3A2005</u> [FIDOSecRef]

R. Lindemann, D. Baghdasaryan, B. Hill, FIDO Security Reference. FIDO Alliance Proposed Standard. URLs:

HTML: fido-security-ref-v1.0-ps-20141208.html

PDF: fido-security-ref-v1.0-ps-20141208.pdf

[FIPS198-1]

FIPS PUB 198-1: The Keyed-Hash Message Authentication Code (HMAC). National Institute of Standards and Technology, July 2008, URL: http://csrc.nist.gov/publications/fips/198-1/FIPS-198-1_final.pdfD [ISOBiometrics]

Project Editor, Harmonized Biometric Vocabulary. ISO/IEC JTC 1. 15 November 2007, URL:http://isotc.iso.org/livelink/...

[OWASP2013]

OWASP 2013. OWASP Top 10 - 2013. The Ten Most Critical Web Application Security Risks

[RFC2560]

M. Myers; R. Ankney; A. Malpani; S. Galperin; C. Adams. X.509 Internet Public Key Infrastructure Online Certificate Status Protocol - OCSP June 1999. Proposed Standard. URL: https://tools.ietf.org/html/rfc2560

[RFC6125]

P. Saint-Andre, J. Hodges, Representation and Verification of Domain-Based Application Service Identity within Internet Public KeyD Infrastructure Using X.509 (PKIX) Certificates in the Context of Transport Layer Security (TLS) (RFC 6125) [IIETF, March 2011, URL: http://www.ietf.org/rfc/rfc6125.txt

[RFC6287] D. M'Raihi, J. Rydell, S. Bajaj, S. Machani, D. Naccache, <u>OCRA: OATH Challenge-Response Algorithm (RFC 6287)</u>, IETF, June 2011, URL: http://www.ietf.org/rfc/rfc6287.txt [SHEFFER-TLS]

Y. Sheffer, R. Holz, P. Saint-Andre Recommendations for Secure Use of TLS and DTLS Internet-Draft (Work in progress.) URL: https://tools.ietf.org/html/draft-sheffer-tls-bcp

[SP800-38C]

M. Dworkin, NIST Special Publication 800-38C: Recommendation for Block Cipher Modes of Operation: The CCM Mode for Authentication and Confidentiality/INational Institute of Standards and Technology, July 2007, URL:<u>http://csrc.nist.gov/publications/nistpubs/800-</u> 38C/SP800-38C_updated-July20_2007.pdf

[SP800-38D]

M. Dworkin. NIST Special Publication 800-38D: Recommendation for Block Cipher Modes of Operation: Galois/Counter Mode (GCM) and GMAC. November 2007 URL: http://csrc.nist.gov/publications/nistpubs/800-38D/SP-800-38D.pdf

[SP800-631

W. Burr, D. Dodson, E. Newton, R. Perlner, W.T. Polk, S. Gupta and E. Nabbus, *NIST Special Publication 800-63-2: Electronic Authentication Guideline*. National Institute of Standards and Technology, August 2013, URL: http://nvlpubs.nist.gov/nistpubs/SpecialPublications/NIST.SP.800-63-2.pdf

[TLS]

T. Dierks; E. Rescorla. The Transport Layer Security (TLS) Protocol, Version 1.2 August 2008. RFC 5246. URL: http://tools.ietf.org/html/rfc5246

[TR-03116-4]

Technische Richtlinie TR-03116-4: eCard-Projekte der Bundesregierung: Teil 4 – Vorgaben für Kommunikationsverfahren im eGovernment Bundesamt für Sicherheit in der Informationstechnik, 2013, URL:

https://www.bsi.bund.de/SharedDocs/Downloads/DE/BSI/Publikationen/TechnischeRichtlinien/TR03116/BSI-TR-03116-4.pdf [UAFMetadataService]

R. Lindemann, B. Hill, D. Baghdasaryan, FIDO UAF Metadata Service v1.0. FIDO Alliance Proposed Standard. URLs: HTML: fido-uaf-metadata-service-v1.0-ps-20141208.html PDF: fido-uaf-metadata-service-v1.0-ps-20141208.html

[WebIDL]

Cameron McCormack. Web IDL. 19 April 2012. W3C Candidate Recommendation. URL: http://www.w3.org/TR/WebIDL/